



### Ayre Architectural Lighting

14 Bristol Drive, Unit B South Easton, Massachusetts 02375

For information and technical assistance, please contact us at info@ayrelight.com or 877.722.AYRE [2973]

For additional information please visit ayrelight.com.

All designs, images, photography, logos, and written material that appear in this catalog, as well as on ayrelight.com are protected by copyright © 2010 Ayre Architectural Lighting. All rights reserved.

# **AYRE Architectural Lighting**

**AYRE Architectural Lighting** provides custom design, engineering, and manufacturing of lighting fixtures for hospitality, retail, and residential spaces. Our **standard product line** is defined by innovative design, precision metal work, exquisite glass and a respect for simplicity. All of which can be customized with a range of lamping, diffuser, and finish options.


For unique and exceptional projects, we also specialize in creating **custom fixtures** on a small or grand scale. From concept, through a collaborative design work-flow, to final realization within the architectural space, we are able to offer the unique lighting solutions that architects and design professionals require.

We're committed to energy efficient design and the use of **renewable** and **reclaimable resources**. We work in brass, aluminum, stainless steel, copper, and steel as well as wood; our finishes include plated, non-plated, dipped, powder-coat, and PVD; diffuser options include mouthblown glass, fabric, acrylic and wood veneer.



# **Standard Product Line**

The AYRE product line is made up of a variety of clean and distinct lighting fixtures, with contemporary and transitional design details. AYRE Architectural Lighting was created to complement a variety of design styles for hospitality, retail, and residential spaces. We strive to provide our clients with innovative designs, precision metal work and unique materials.



# Semi Custom

Every space is unique and each designer envisions that space in their own way. For this reason, the AYRE product line was designed and developed from its inception with the idea that it can be customized to satisfy each clients taste and unique needs.

# **Full Custom**

-17

AYRE collaborates with interior designers, architects, lighting designers, and lighting specifiers to develop custom lighting solutions specific to their needs. Having an in-house design staff increases productivity and gives the client all the tools necessary to bring their ideas to life. We support all phases of the design process: from concept, through a collaborative design work-flow, to final realization within the architectural space. We offer 3D CAD modeling and photorealistic renderings to support each project.

H1.425 R1.085

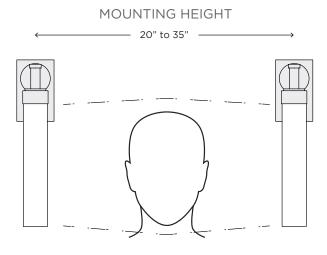
# **Designing Light**

When designing a light fixture aimed at improving the quality of light for personal grooming in the bathroom, there are three qualities to consider.

# QUALITY

The placement of the light fixture within the grooming environment is an important factor in providing a proper distribution of functional light. Single fixtures illuminating the face from the left and right will evenly distribute light on the face while minimizing unsightly shadowing from overhead lights.

Ayre bath fixtures take advantage of long tubular glass diffusers that are designed to fully illuminate the face. The length of glass provides a uniform quality of light when paired with our recommended warm, fluorescent lamping.



### OUTPUT

In the modern workplace and home, luminance levels commonly range from between 10 and 100 FC [footcandles]. In the bathroom, when functioning as a task light for personal grooming, the recommended light output averages 50FC.

Ayre Bath fixtures have been specifically designed to provide the required levels of light to enhance the grooming experience.

# Up to 15"

DISTANCE FROM WALL



**Ayre Architectural Lighting** 14 Bristol Drive, Unit B South Easton, MA 02375 **Tel 508.205.0545** Toll Free 877.722.AYRE Fax 508.205.0548

# **Designing Light**

Designing our fixtures around the recommended quality, output, and color of light has given Ayre a distinct advantage in the quality of bathroom fixtures available today.

# COLOR

Color temperature is a very important piece of the puzzle. For grooming environments, a warm/soft fluorescent light with a value between 2700K-3100K [Kelvin] will closely match the quality of natural light.





Ayre Architectural Lighting Tel 508.205.0545 14 Bristol Drive, Unit B South Easton, MA 02375

Toll Free 877.722.AYRE Fax 508.205.0548

# Sustainability

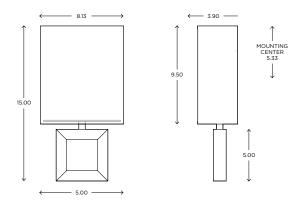
AYRE is committed to energy efficiency in design and the use of renewable and reclaimable resources. We work with a number of local sources within the design community to repurpose their waste and cutoffs for use in our fixtures and custom design applications.

The **Boutique Series** is manufactured using reclaimed wood and aluminum materials. Having close relationships with local furniture design studios allows us to repurpose the cutoff and remnant materials from high end furniture builds. It is a great way to take advantage of the material waste from beautiful woods that would otherwise be ground up into sawdust for disposal.

Because energy efficiency is one of our top priorities, we offer compact fluorescent and LED options as main and secondary light sources throughout the product line.

# **Boutique Arcadia**

ADA CUSTOM OPTIONS



The Arcadia sconce is offered in a variety of distinctive wood species, metal finishes and lamping options. Arcadia focuses attention on conservation and sustainability. We use repurposed and renewable wood, reclaimed and recycled aluminum, and offer the option of energy efficient fluorescent or LED technology.

### DIMENSIONS

15.00"H x 8.13"W x 3.90"P

# LAMPING / VOLTAGE

[1] 60w Incandescent Candelabra Base
[1] 18/26/32w Fluorescent CFL GX24q-3 Base
[1] LED Unit 3000K

# FINISH

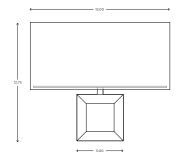
Polished Aluminum, Brushed Aluminum, Oil Rubbed Bronze +

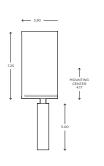
Mahogany, Sapele, Bamboo, Ebony

# DIFFUSER

White Shantung Acrylic Available (additional cost)

Available as a double sconce



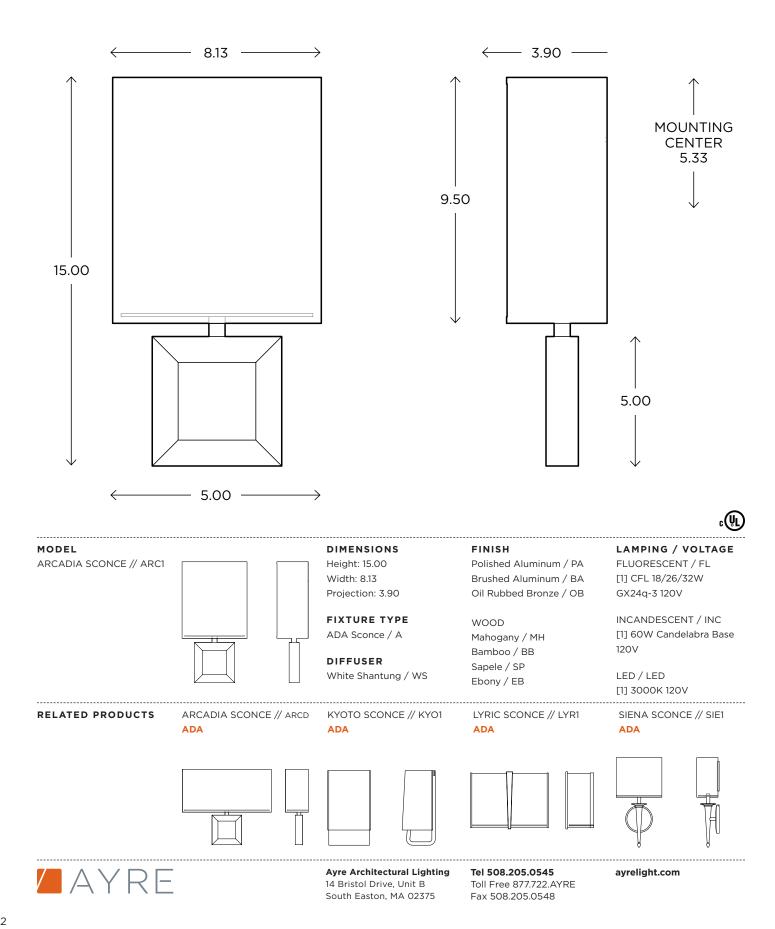




**Ayre Architectural Lighting** 14 Bristol Drive, Unit B South Easton, MA 02375 **Tel 508.205.0545** Toll Free 877.722.AYRE Fax 508.205.0548

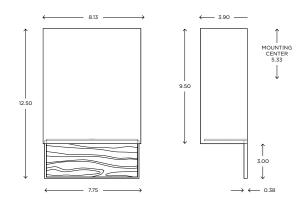
# **Boutique Arcadia**

ADA CUSTOM OPTIONS



# **Boutique Azura**

ADA CUSTOM OPTIONS



The Azura sconce is offered in a variety of distinctive wood species, metal finishes, and lamping options. Azura focuses attention on conservation and sustainability. We use repurposed and renewable wood, reclaimed and recycled aluminum, and offer the option of energy efficient fluorescent or LED technology.

### DIMENSIONS

12.50"H x 8.13"W x 3.90"P

### LAMPING / VOLTAGE

[1] 60w Max Incandescent Candelabra Base [1] 18/26/32w Fluorescent CFL GX24q-3 Base [1] LED Unit 3000K


# FINISH


Polished Aluminum, Brushed Aluminum, Oil Rubbed Bronze + Mahogany, Sapele, Ebony

# DIFFUSER

White Shantung Acrylic Available (additional cost)

Available as a double sconce







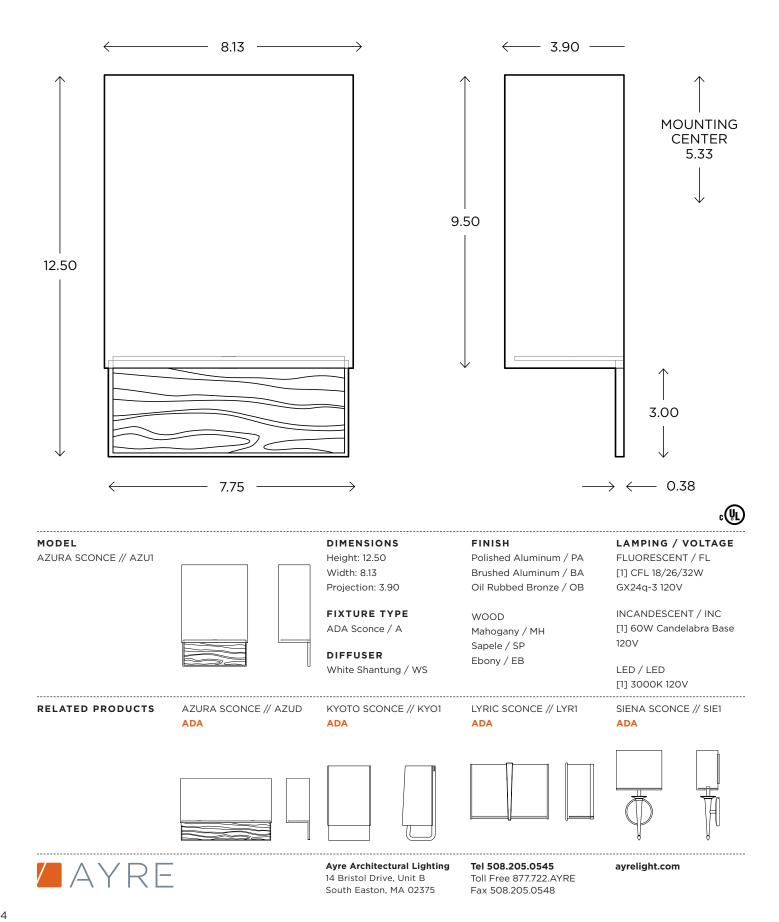
Ayre Architectural Lighting 14 Bristol Drive, Unit B South Easton, MA 02375

Tel 508.205.0545 Toll Free 877.722.AYRE Fax 508.205.0548



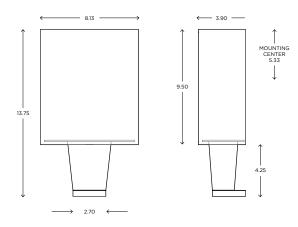
# **Boutique Azura**

ADA CUSTOM OPTIONS



# **Boutique Capri**

ADA CUSTOM OPTIONS



The Capri sconce is offered in a variety of distinctive wood species, metal finishes, and lamping options. Capri focuses attention on conservation and sustainability. We use repurposed and renewable wood, reclaimed and recycled aluminum, and offer the option of energy efficient fluorescent or LED technology.

# DIMENSIONS

13.75"H x 8.13"W x 3.90"P

# LAMPING / VOLTAGE

[1] 60w Max Incandescent Candelabra Base
[1] 18/26/32w Fluorescent CFL GX24q-3 Base
[1] LED Unit 3000K

# FINISH

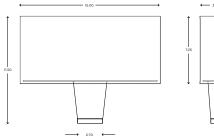
Polished Aluminum, Brushed Aluminum, Oil Rubbed Bronze +

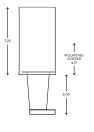
Mahogany, Sapele, Ebony

# DIFFUSER

White Shantung Acrylic Available (additional cost)

Available as a double sconce





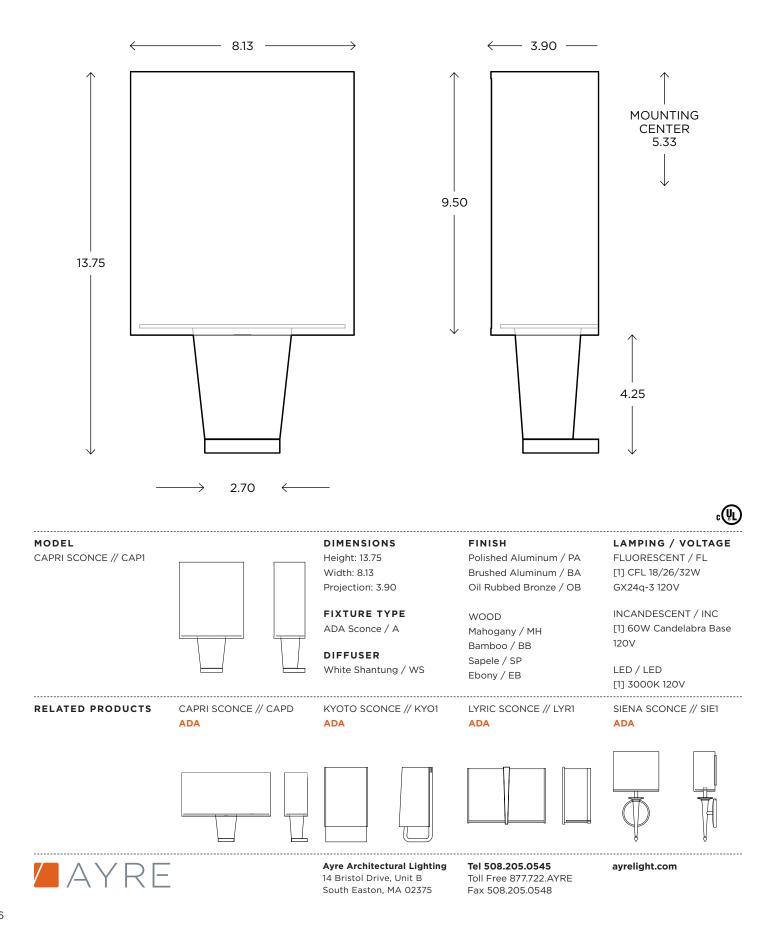


**Ayre Architectural Lighting** 14 Bristol Drive, Unit B South Easton, MA 02375

**Tel 508.205.0545** Toll Free 877.722.AYRE Fax 508.205.0548

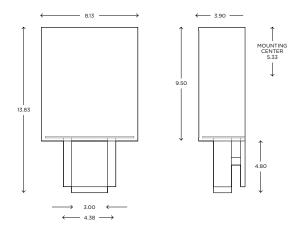
# **Boutique Capri**

ADA CUSTOM OPTIONS



# **Boutique Dia**

ADA CUSTOM OPTIONS



The Dia sconce is offered in a variety of distinctive wood species, metal finishes, and lamping options. Dia focuses attention on conservation and sustainability. We use repurposed and renewable wood, reclaimed and recycled aluminum, and offer the option of energy efficient fluorescent or LED technology.

# DIMENSIONS

13.83"H x 8.13"W x 3.90"P

# LAMPING / VOLTAGE

[1] 60w Max Incandescent Candelabra Base
[1] 18/26/32w Fluorescent CFL GX24q-3 Base
[1] LED Unit 3000K

\_\_\_\_\_

# FINISH


Polished Aluminum, Brushed Aluminum, Oil Rubbed Bronze +

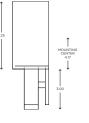
Mahogany, Sapele, Bamboo, Ebony

### DIFFUSER

White Shantung Acrylic Available (additional cost)

Available as a double sconce



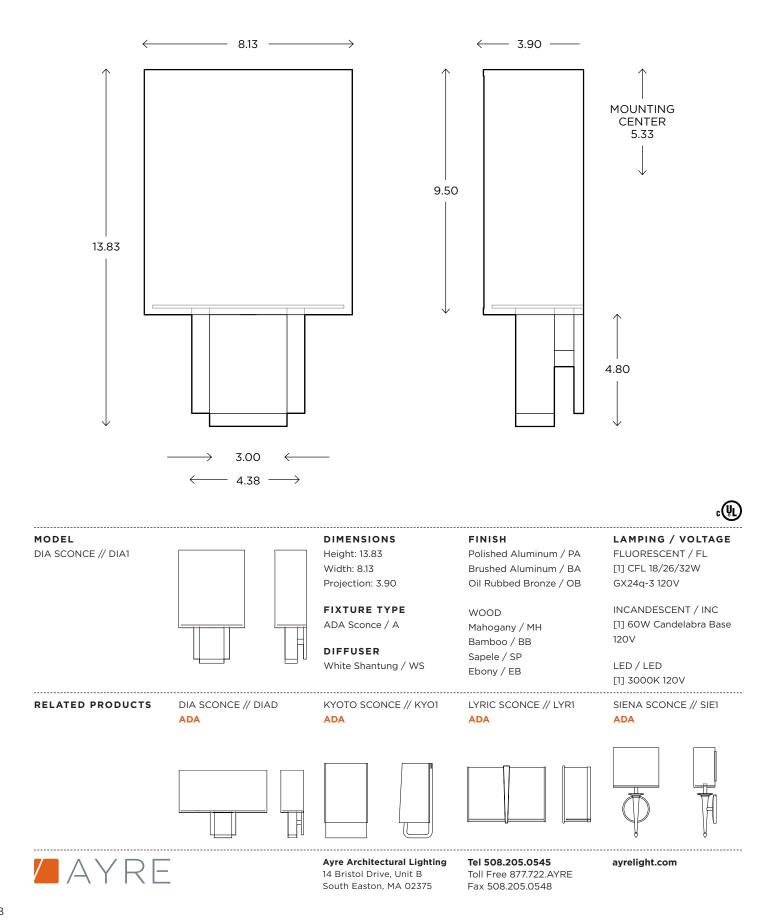




**Ayre Architectural Lighting** 14 Bristol Drive, Unit B South Easton, MA 02375 **Tel 508.205.0545** Toll Free 877.722.AYRE Fax 508.205.0548

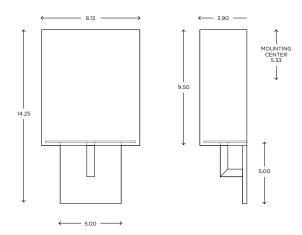
# **Boutique Dia**

ADA CUSTOM OPTIONS



# **Boutique Helika**

ADA CUSTOM OPTIONS



The Helika sconce is offered in a variety of distinctive metal finishes, and lamping options. Simplicity, functionality, and minimalism are all attributes of this ADA sconce. Manufactured of reclaimed and recycled aluminum. It is offered in energy efficient fluorescent, LED, as well as incandescent lamping.

DIMENSIONS

14.25"H x 8.13"W x 3.90"P

# LAMPING / VOLTAGE

[1] 60w Max Incandescent Candelabra Base [1] 18/26/32w Fluorescent CFL GX24q-3 Base [1] LED Unit 3000K

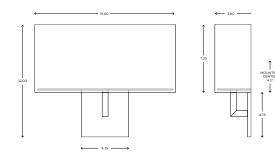
### FINISH

Polished Aluminum, Brushed Aluminum, Oil Rubbed Bronze

# DIFFUSER

White Shantung Acrylic Available (additional cost)

Available as a double sconce



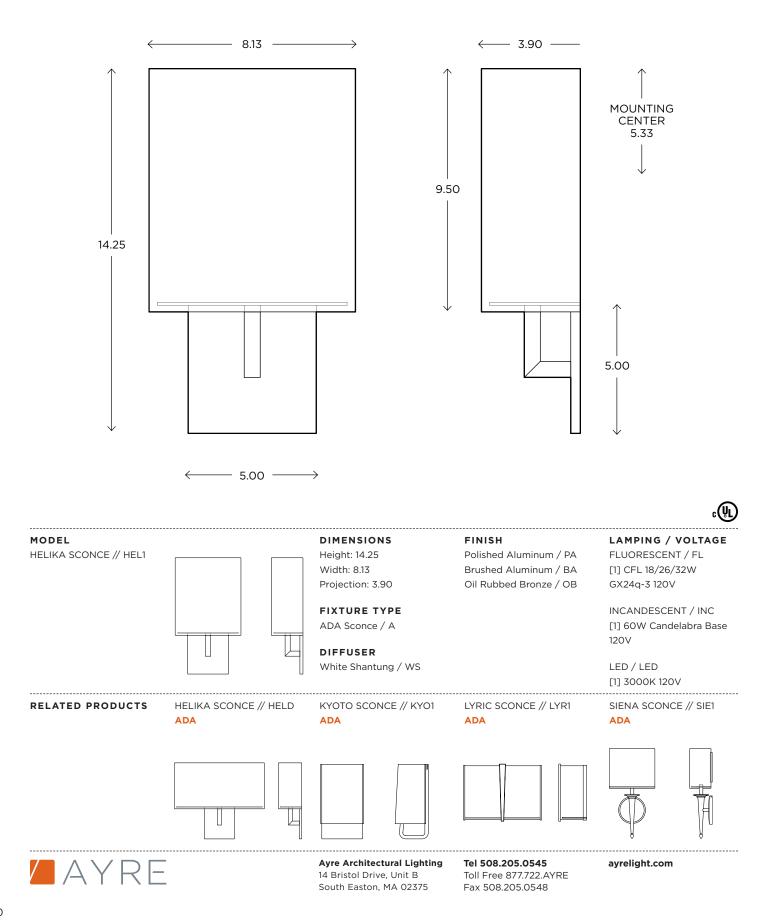


Ayre Architectural Lighting 14 Bristol Drive, Unit B South Easton, MA 02375

Tel 508.205.0545 Toll Free 877.722.AYRE Fax 508.205.0548

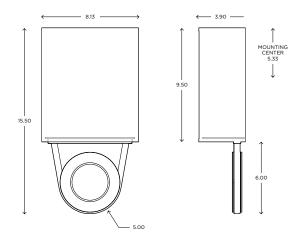
# **Boutique Helika**

ADA CUSTOM OPTIONS



# **Boutique Rio**

ADA CUSTOM OPTIONS



The Rio is a distinctive machined aluminum sconce with wonderful industrial-chic styling. It is a piece transformed by its finishes. In polished aluminum, a sophistication takes over and redefines Rio as a piece of absolute elegance. In Architectural Bronze it becomes an exercise in classicism.

### DIMENSIONS

15.50"H x 8.13"W x 3.90"P

### LAMPING / VOLTAGE

GOw Max Incandescent Candelabra Base
18/26/32w Fluorescent CFL GX24q-3 Base
LED Unit 3000K

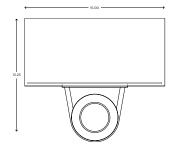
### FINISH

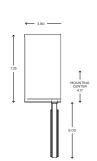
Polished Aluminum, Brushed Aluminum, Oil Rubbed Bronze

# DIFFUSER

White Shantung Acrylic Available (additional cost)

Available as a double sconce







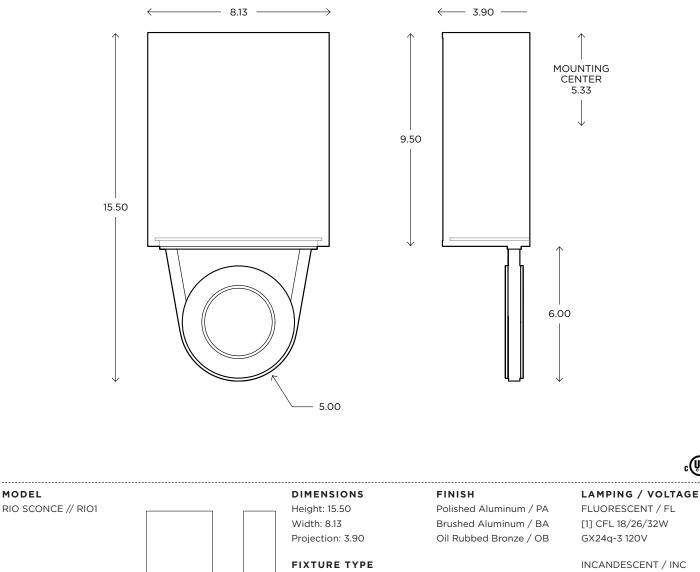
**Ayre Architectural Lighting** 14 Bristol Drive, Unit B South Easton, MA 02375

**Tel 508.205.0545** Toll Free 877.722.AYRE Fax 508.205.0548



# **Boutique Rio**

ADA CUSTOM OPTIONS



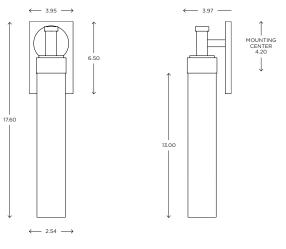
[1] CFL 18/26/32W GX24q-3 120V INCANDESCENT / INC ADA Sconce / A [1] 60W Candelabra Base 120V DIFFUSER White Shantung / WS LED / LED [1] 3000K 120V RIO SCONCE // RIOD KYOTO SCONCE // KYO1 LYRIC SCONCE // LYR1 SIENA SCONCE // SIE1 ADA ADA ADA ADA

RELATED PRODUCTS

MODEL

Ayre Architectural Lighting 14 Bristol Drive, Unit B South Easton, MA 02375

Tel 508.205.0545 Toll Free 877.722.AYRE Fax 508.205.0548



The Circ is a powerfully proportioned sconce. Slightly oversized, it makes a clear design statement about the refinement of form. It is an exceptionally well executed sconce.

### DIMENSIONS

17.60"H x 3.95"W x 3.97"P

### LAMPING / VOLTAGE

[1] 60w Max Incandescent T10 Medium Base
[1] 24w Fluorescent CFL 2G11 Base
[1] LED Unit 3000K

FINISH Polished Nickel, Brushed Nickel, Chrome

DIFFUSER

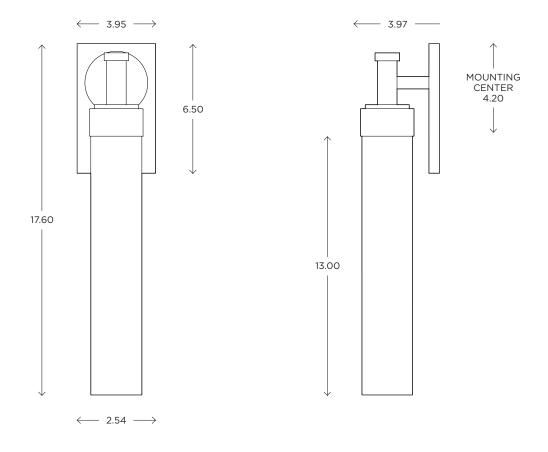
Shiny Opal Glass

Customize this fixture to your specific needs



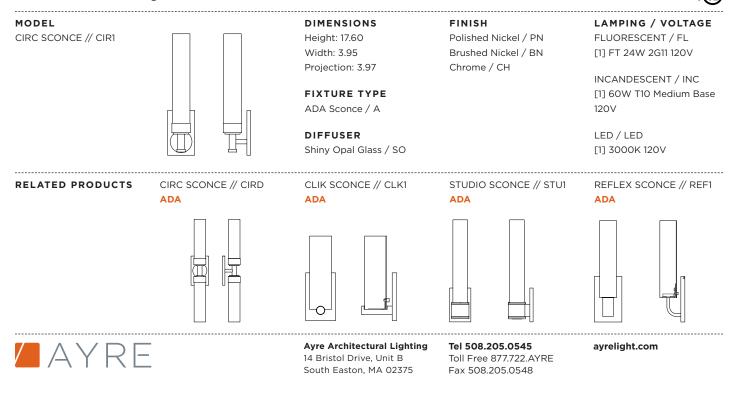


**Ayre Architectural Lighting** 14 Bristol Drive, Unit B South Easton, MA 02375 **Tel 508.205.0545** Toll Free 877.722.AYRE Fax 508.205.0548

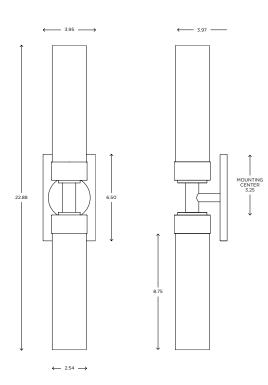


\_\_\_\_\_

Fixture can be mounted facing UP or DOWN



# **Circ Duo** ADA CUSTOM OPTIONS



The Circ Duo is perfectly proportioned for bath applications. It can be mounted either horizontally or vertically and is a beautiful complement to the Circ single sconce.

# DIMENSIONS

22.88"H x 3.95"W x 3.97"P

# LAMPING / VOLTAGE

[2] 60w Max Incandescent T10 Medium Base [2] 13w Fluorescent CFL 2GX7 Base [2] LED Unit 3000K

# FINISH

Polished Nickel, Brushed Nickel, Chrome

# DIFFUSER

Shiny Opal Glass

Customize this fixture to your specific needs

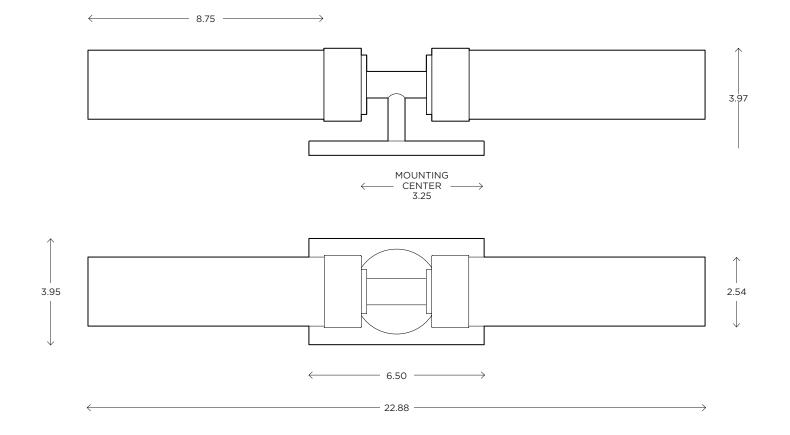




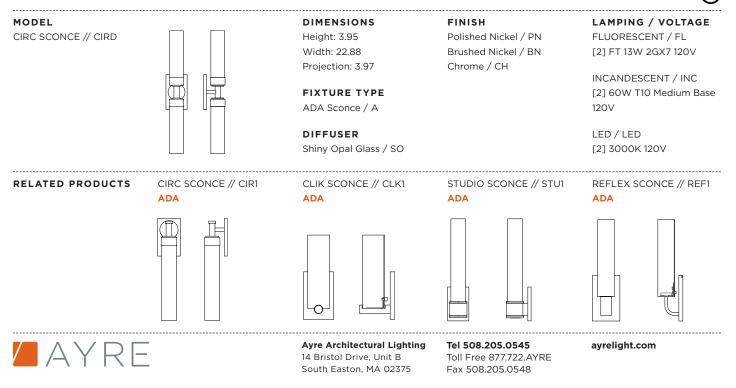
Ayre Architectural Lighting Tel 508.205.0545 14 Bristol Drive, Unit B South Easton, MA 02375

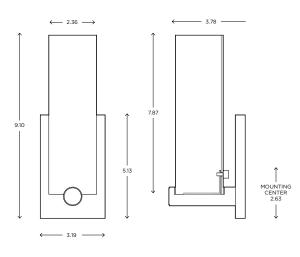
Toll Free 877.722.AYRE Fax 508.205.0548

Circ Duo



Fixture can be mounted VERTICALLY or HORIZONTALLY





The absolute purity of form defines Clik. Its shiny opal glass appears to float effortlessly above its minimalist structure. Every detail is attended to here. Nothing that is not needed is present. It is available in two formats each communicating purity of form.

### DIMENSIONS

9.10"H x 3.19"W x 3.78"P

### LAMPING / VOLTAGE

[1] 60w Max Incandescent T10 Medium Base
[1] 18w Fluorescent CFL GX24q-2 Base
[1] LED Unit 3000K

FINISH Polished Nickel, Brushed Nickel, Chrome

# DIFFUSER

Shiny Opal Glass

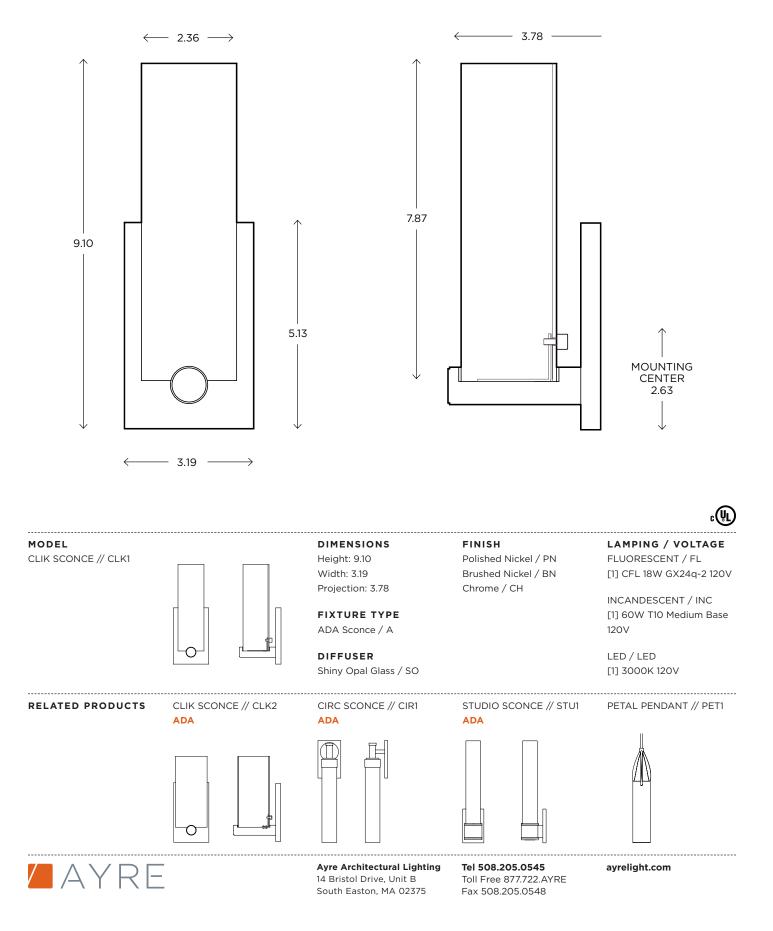
Customize this fixture to your specific needs

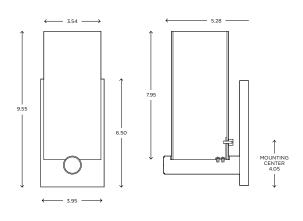




**Ayre Architectural Lighting** 14 Bristol Drive, Unit B South Easton, MA 02375 **Tel 508.205.0545** Toll Free 877.722.AYRE Fax 508.205.0548

# Clik 1 ADA CUSTOM OPTIONS





The absolute purity of form defines Clik. Its shiny opal glass appears to float effortlessly above its minimalist structure. Every detail is attended to here. Nothing that is not needed is present. It is available in two formats each communicating purity of form.

### DIMENSIONS

9.55"H x 3.95"W x 5.28"P

### LAMPING / VOLTAGE

[1] 60w Max Incandescent T10 Medium Base
[1] 18/26/32w Fluorescent CFL GX24q-3 Base
[1] LED Unit 3000K

FINISH Polished Nickel, Brushed Nickel, Chrome

\_\_\_\_\_

# DIFFUSER

Shiny Opal Glass

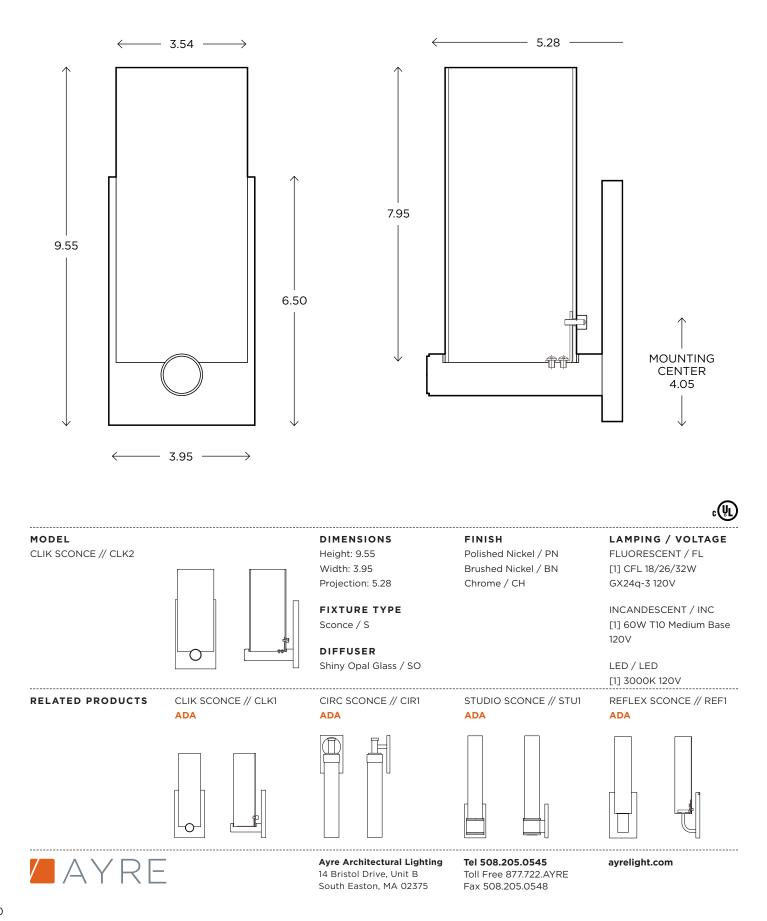
Customize this fixture to your specific needs



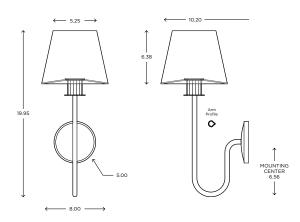


**Ayre Architectural Lighting** 14 Bristol Drive, Unit B South Easton, MA 02375 **Tel 508.205.0545** Toll Free 877.722.AYRE Fax 508.205.0548

# Clik 2 CUSTOM OPTIONS



# Cygnus CUSTOM OPTIONS



The Cygnus is formed from an extruded teardrop tube joined to a jewel like faceted cup. Cygnus features a solid brass backplate and white shantung shade.

DIMENSIONS 19.95"H x 8.00"W x 10.20"P

------

### LAMPING / VOLTAGE

[1] 100w Max Incandescent Medium Base [1] 18w Fluorescent CFL GX24q-2 Base [1] LED Unit 3000K

FINISH Polished Nickel, Brushed Nickel, Oil Rubbed Bronze

DIFFUSER White Shantung

Customize this fixture to your specific needs

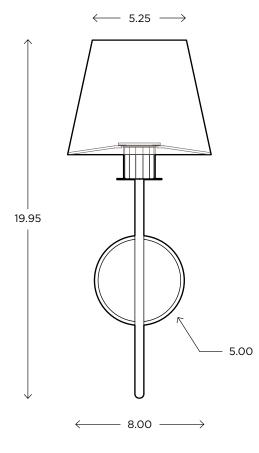


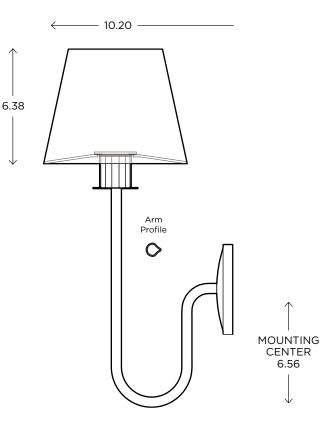


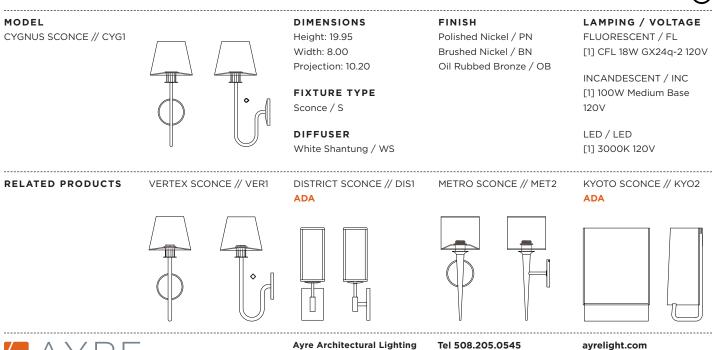
Ayre Architectural Lighting 14 Bristol Drive, Unit B South Easton, MA 02375

Tel 508.205.0545 Toll Free 877.722.AYRE Fax 508.205.0548

# Cygnus **CUSTOM OPTIONS**



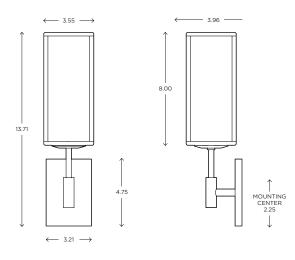




14 Bristol Drive, Unit B South Easton, MA 02375

Tel 508.205.0545 Toll Free 877.722.AYRE Fax 508.205.0548

# District 1



Almost industrial in tone, District is forged of solid brass. Its mass is deftly balanced by a simple but tailored white shantung shade with defined edges. Available in LED, fluorescent, and incandescent lamping and numerous finishes.

\_\_\_\_\_

### DIMENSIONS

13.71"H x 3.55"W x 3.96"P

# LAMPING / VOLTAGE

[1] 60w Max Incandescent T10 Medium Base
[1] 18w Fluorescent CFL GX24q-2 Base
[1] LED Unit 3000K

### FINISH

Polished Nickel, Brushed Nickel, Oil Rubbed Bronze

# DIFFUSER

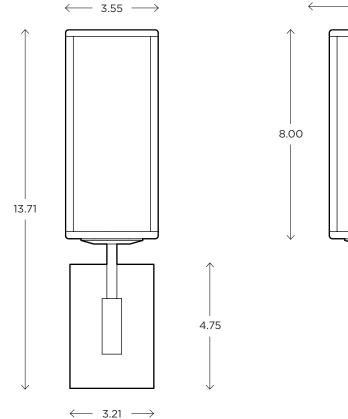
White Shantung Acrylic Available (additional cost)

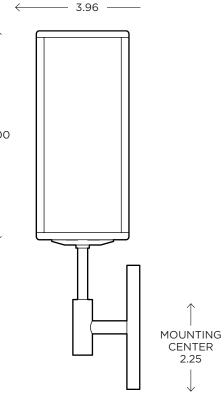
Customize this fixture to your specific needs





**Ayre Architectural Lighting** 14 Bristol Drive, Unit B South Easton, MA 02375 **Tel 508.205.0545** Toll Free 877.722.AYRE Fax 508.205.0548





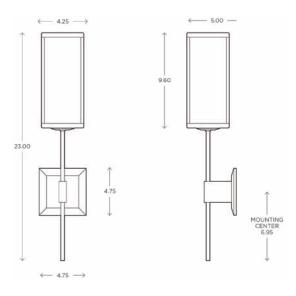
\_\_\_\_\_

-----LAMPING / VOLTAGE MODEL DIMENSIONS FINISH DISTRICT SCONCE // DIS1 Polished Nickel / PN FLUORESCENT / FL Height: 13.71 Width: 3.55 Brushed Nickel / BN [1] CFL 18W GX24q-2 120V Projection: 3.96 Oil Rubbed Bronze / OB INCANDESCENT / INC FIXTURE TYPE [1] 60W T10 Medium Base ADA Sconce / A 120V DIFFUSER LED / LED [1] 3000K 120V White Shantung / WS \_\_\_\_\_ -----RELATED PRODUCTS DISTRICT SCONCE // DIS2 EURO SCONCE // EUR1 VERTEX SCONCE // VER1 KYOTO SCONCE // KYO1 ADA ADA Ayre Architectural Lighting Tel 508.205.0545 ayrelight.com

Ayre Architectural Lighting 14 Bristol Drive, Unit B South Easton, MA 02375 Tel 508.205.0545 Toll Free 877.722.AYRE Fax 508.205.0548

34

# District 2



Almost industrial in tone, District is forged of solid brass. Its mass is deftly balanced by a simple but tailored white shantung shade with defined edges. Available in LED, fluorescent, and incandescent lamping and numerous finishes.

### DIMENSIONS

23.00"H x 4.75"W x 5.00"P

# LAMPING / VOLTAGE

[1] 60w Max Incandescent T10 Medium Base
[1] 18w Fluorescent CFL GX24q-2 Base
[1] LED Unit 3000K

### FINISH

Polished Nickel, Brushed Nickel, Oil Rubbed Bronze

# DIFFUSER

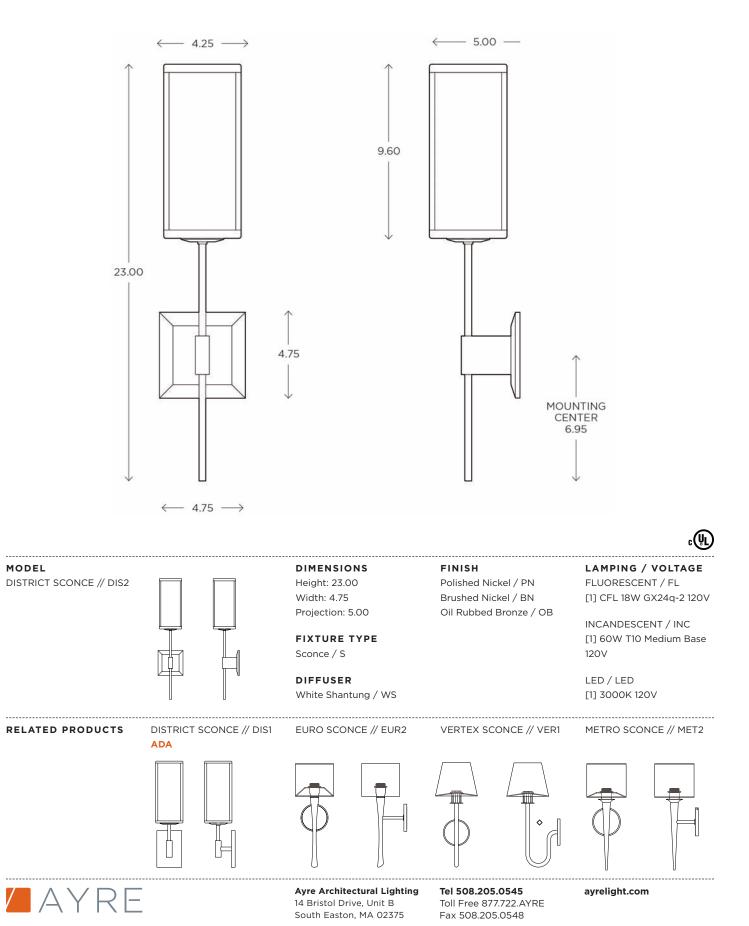
White Shantung Acrylic Available (additional cost)

Customize this fixture to your specific needs





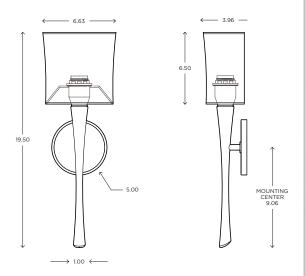
**Ayre Architectural Lighting** 14 Bristol Drive, Unit B South Easton, MA 02375 **Tel 508.205.0545** Toll Free 877.722.AYRE Fax 508.205.0548



\_\_\_\_\_

# Euro 1

ADA CUSTOM OPTIONS



An organic style sweeps across Euro with continental charm. The flowing taper of the stem appears to move toward the light beautifully, diffused through a white shantung fabric drum shade that is also tapered at the waist for ADA compliancy.

#### DIMENSIONS

19.50"H x 6.63"W x 3.96"P

#### LAMPING / VOLTAGE

[1] 60w Max Incandescent Candelabra Base
[1] 18w Fluorescent CFL GX24q-2 Base
[1] LED Unit 3000K

#### FINISH

Polished Nickel, Brushed Nickel, Chrome, Oil Rubbed Bronze

#### DIFFUSER

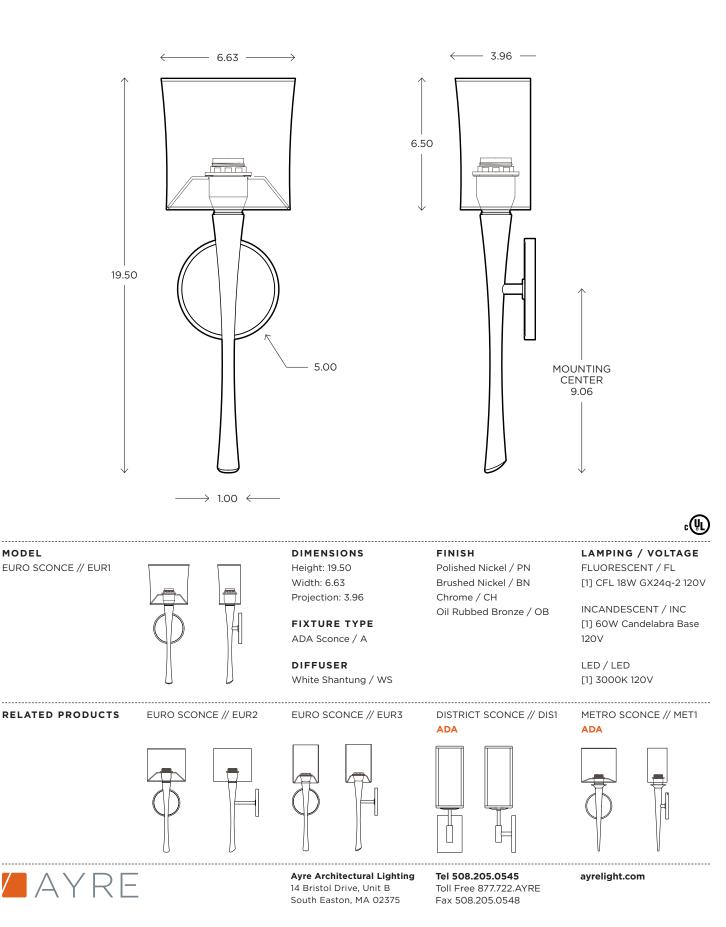
White Shantung Acrylic Available (additional cost)

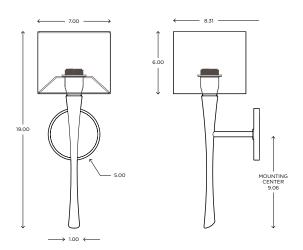
Customize this fixture to your specific needs





**Ayre Architectural Lighting** 14 Bristol Drive, Unit B South Easton, MA 02375 **Tel 508.205.0545** Toll Free 877.722.AYRE Fax 508.205.0548





An organic style sweeps across Euro with continental charm. The flowing taper appears to move toward the light beautifully, diffused through a white shantung fabric drum shade. Euro is also available in an ADA version with a white shantung fabric half shade tapered at the waist.

-----

#### DIMENSIONS

19.00"H x 7.00"W x 8.31"P

#### LAMPING / VOLTAGE

100w Max Incandescent Medium Base
18w Fluorescent CFL GX24q-2 Base
LED Unit 3000K

#### FINISH

Polished Nickel, Brushed Nickel, Chrome, Oil Rubbed Bronze

#### DIFFUSER

White Shantung

Customize this fixture to your specific needs



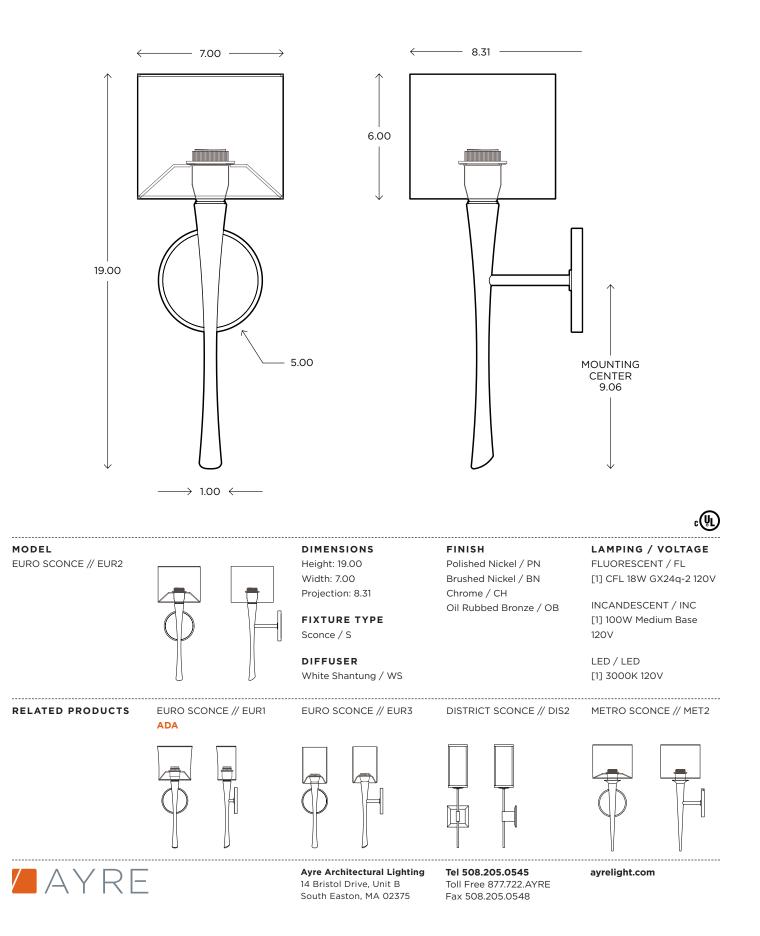


**Ayre Architectural Lighting** 14 Bristol Drive, Unit B South Easton, MA 02375

-----

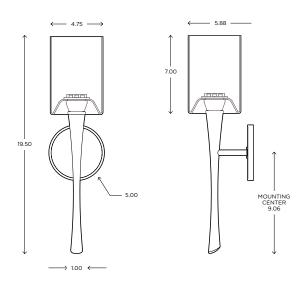
**Tel 508.205.0545** Toll Free 877.722.AYRE Fax 508.205.0548 ayrelight.com

### Euro 2 CUSTOM OPTIONS



## Euro 3

**CUSTOM OPTIONS** 



An organic style sweeps across Euro with continental charm. The addition of a cased glass diffuser makes it a fitting fixture for the bathroom. Euro is also available in an ADA version with a white shantung fabric half shade tapered at the waist.

DIMENSIONS

19.50"H x 4.75"W x 5.88"P

#### LAMPING / VOLTAGE

100w Max Incandescent Medium Base
18/26/32w Fluorescent CFL GX24q-3 Base
LED Unit 3000K

#### FINISH

Polished Nickel, Brushed Nickel, Chrome, Oil Rubbed Bronze

#### DIFFUSER

Cased Matte Opal Glass

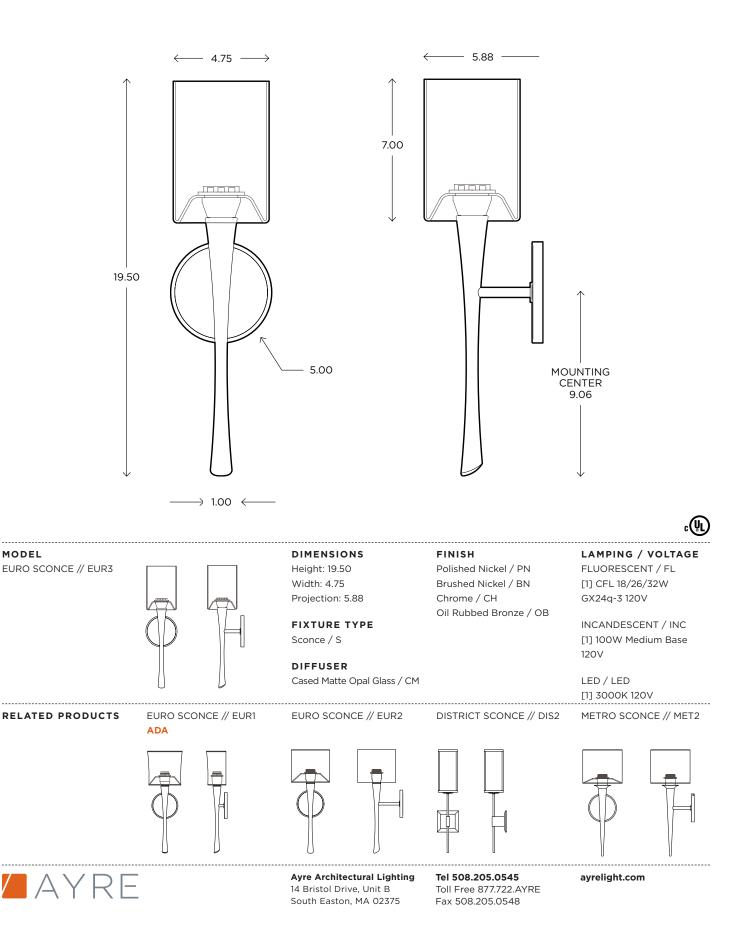
Customize this fixture to your specific needs





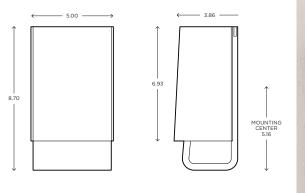
**Ayre Architectural Lighting** 14 Bristol Drive, Unit B South Easton, MA 02375

**Tel 508.205.0545** Toll Free 877.722.AYRE Fax 508.205.0548



\_\_\_\_\_

### **Kyoto 1** ADA CUSTOM OPTIONS



The Kyoto 1 is diminutive but perfectly suited for many locations where compelling style is required. Like its larger sibling, the Kyoto 1 offers a serene flow of light that spills out over the near fluid metalwork. It is at once composed, yet energetic in its form.

#### DIMENSIONS

8.70"H x 5.00"W x 3.86"P

#### LAMPING / VOLTAGE

[1] 60w Max Incandescent Candelabra Base
[1] 18w Fluorescent CFL GX24q-2 Base
[1] LED Unit 3000K

#### FINISH

Polished Nickel, Brushed Nickel, Oil Rubbed Bronze

#### DIFFUSER

White Shantung Acrylic Available (additional cost)

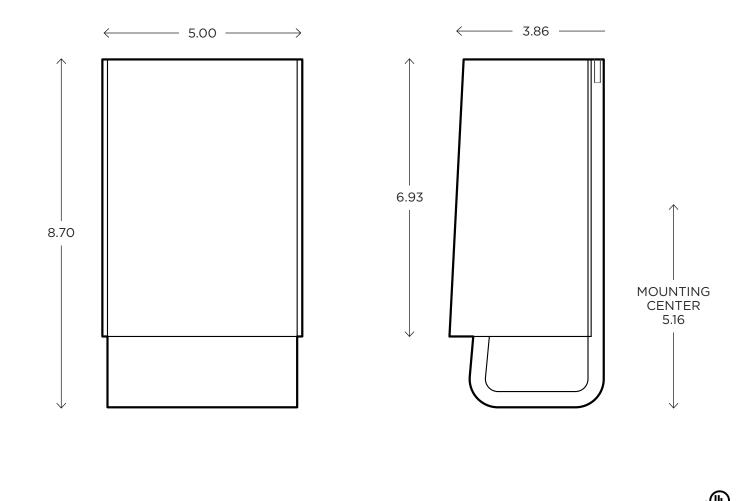
Customize this fixture to your specific needs

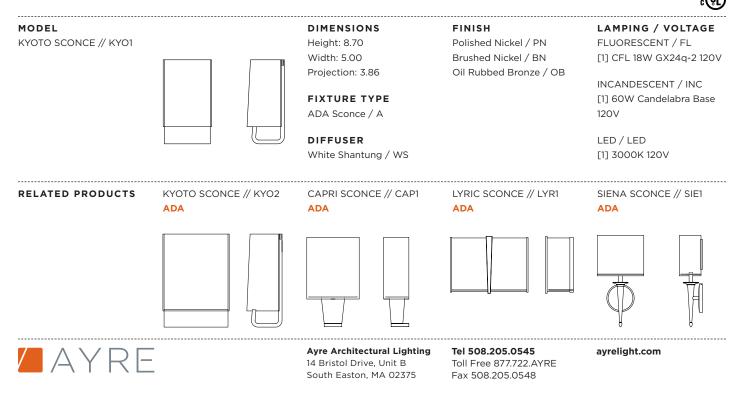


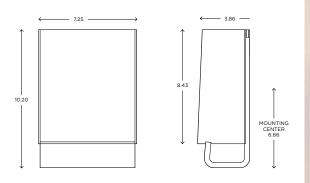


**Ayre Architectural Lighting** 14 Bristol Drive, Unit B South Easton, MA 02375 **Tel 508.205.0545** Toll Free 877.722.AYRE Fax 508.205.0548

### Kyoto 1 ADA CUSTOM OPTIONS







The Kyoto 2 offers a serene flow of light that spills out over the near fluid metalwork. It is at once composed, yet energetic in its form.

#### DIMENSIONS

10.20"H x 7.25"W x 3.86"P

#### LAMPING / VOLTAGE

[1] 60w Max Incandescent Candelabra Base
[1] 18w Fluorescent CFL GX24q-2 Base
[1] LED Unit 3000K

#### FINISH

Polished Nickel, Brushed Nickel, Oil Rubbed Bronze

#### DIFFUSER

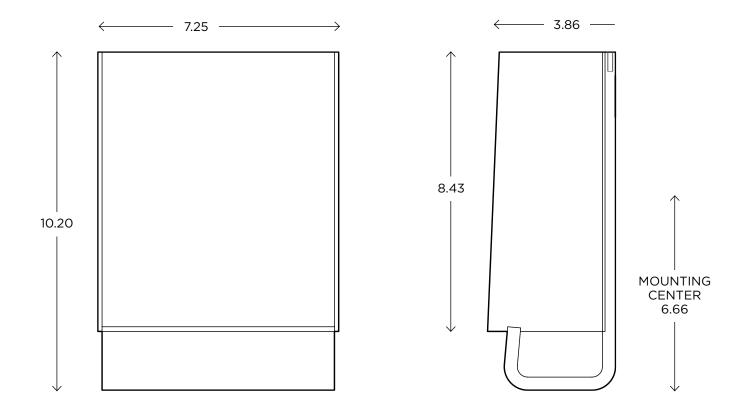
White Shantung Acrylic Available (additional cost)

Customize this fixture to your specific needs





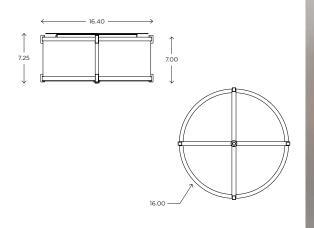
**Ayre Architectural Lighting** 14 Bristol Drive, Unit B South Easton, MA 02375 **Tel 508.205.0545** Toll Free 877.722.AYRE Fax 508.205.0548



-----LAMPING / VOLTAGE MODEL FINISH DIMENSIONS KYOTO SCONCE // KYO2 Polished Nickel / PN FLUORESCENT / FL Height: 10.20 Width: 7.25 Brushed Nickel / BN [1] CFL 18W GX24q-2 120V Projection: 3.86 Oil Rubbed Bronze / OB INCANDESCENT / INC FIXTURE TYPE [1] 60W Candelabra Base ADA Sconce / A 120V DIFFUSER LED / LED White Shantung / WS [1] 3000K 120V \_\_\_\_\_ \_\_\_\_\_ \_\_\_\_\_ RELATED PRODUCTS KYOTO SCONCE // KYO1 CAPRI SCONCE // CAP1 LYRIC SCONCE // LYR1 SIENA SCONCE // SIE1 ADA ADA ADA ADA Ayre Architectural Lighting Tel 508.205.0545 ayrelight.com  $\Delta$ \_ 14 Bristol Drive, Unit B Toll Free 877.722.AYRE South Easton, MA 02375 Fax 508.205.0548

## Litebox 16" FLUSHMOUNT

CUSTOM OPTIONS



The Litebox combines subtle elements of classical style with a respect for contemporary simplicity. The result is a fixture that complements almost any architectural space. It is available in custom sizes, levels of trim (with or without crossbars), as a flush mount or pendant, and with custom finishes, diffusers, and lamping.

#### DIMENSIONS

7.25"H x 16.40"D

#### LAMPING / VOLTAGE

[2] 100w Max Incandescent Medium Base[2] 18/26/32w Fluorescent CFL GX24q-3 Base

#### FINISH

Polished Nickel, Brushed Nickel, Oil Rubbed Bronze

#### DIFFUSER

Shiny Opal Acrylic White Washable Linen Available (additional cost)

Customize this fixture to your specific needs

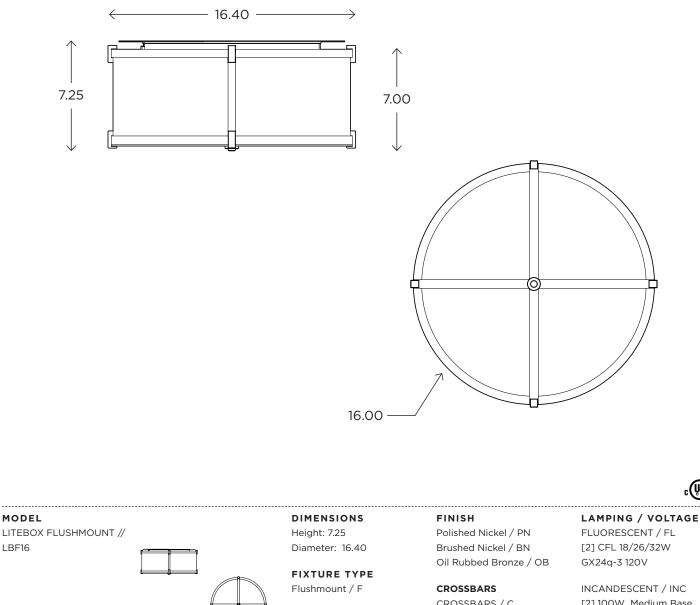




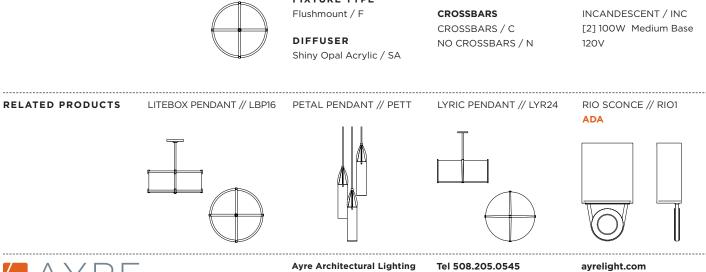
**Ayre Architectural Lighting** 14 Bristol Drive, Unit B South Easton, MA 02375 **Tel 508.205.0545** Toll Free 877.722.AYRE Fax 508.205.0548

### Litebox 16" FLUSHMOUNT

CUSTOM OPTIONS



\_\_\_\_\_



14 Bristol Drive, Unit B

South Easton, MA 02375

Toll Free 877.722.AYRE

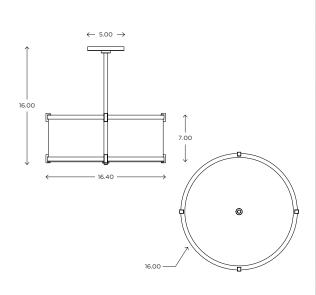
Fax 508.205.0548

48

LBF16

## Litebox 16" PENDANT

CUSTOM OPTIONS



The Litebox combines subtle elements of classical style with a respect for contemporary simplicity. The result is a fixture that complements almost any architectural space. It is available in custom sizes, levels of trim (with or without crossbars), as a flush mount or pendant, and with custom finishes, diffusers, and lamping.

#### DIMENSIONS

16.00"H x 16.40"D

#### LAMPING / VOLTAGE

[2] 100w Max Incandescent Medium Base[2] 18/26/32w Fluorescent CFL GX24q-3 Base

#### FINISH

Polished Nickel, Brushed Nickel, Oil Rubbed Bronze

#### DIFFUSER

Shiny Opal Acrylic White Washable Linen Available (additional cost)

Customize this fixture to your specific needs

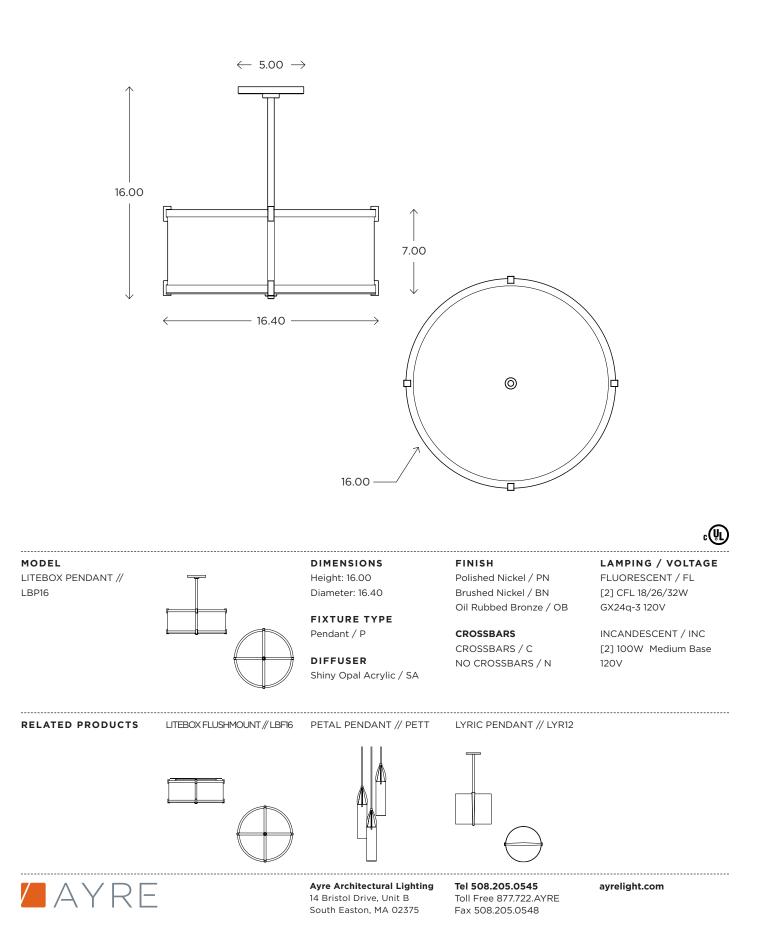




**Ayre Architectural Lighting** 14 Bristol Drive, Unit B South Easton, MA 02375 **Tel 508.205.0545** Toll Free 877.722.AYRE Fax 508.205.0548

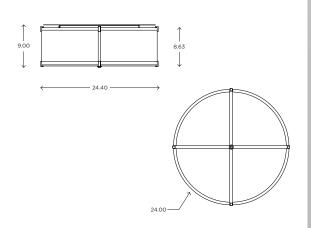
### Litebox 16" PENDANT

CUSTOM OPTIONS



## Litebox 24" FLUSHMOUNT

CUSTOM OPTIONS



The Litebox combines subtle elements of classical style with a respect for contemporary simplicity. The result is a fixture that complements almost any architectural space. It is available in custom sizes, levels of trim (with or without crossbars), as a flush mount or pendant, and with custom finishes, diffusers, and lamping.

#### DIMENSIONS

9.00"H x 24.40"D

#### LAMPING / VOLTAGE

[3] 100w Max Incandescent Medium Base[3] 18/26/32w Fluorescent CFL GX24q-3 Base

#### FINISH

Polished Nickel, Brushed Nickel, Oil Rubbed Bronze

#### DIFFUSER

Shiny Opal Acrylic White Washable Linen Available (additional cost)

Customize this fixture to your specific needs



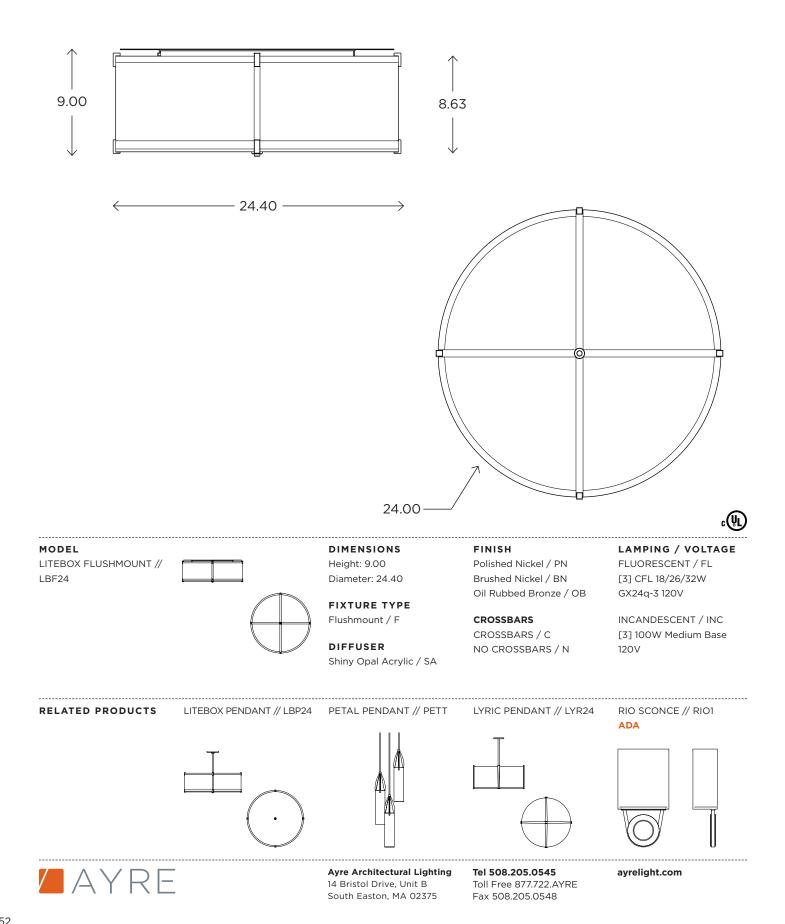


**Ayre Architectural Lighting** 14 Bristol Drive, Unit B South Easton, MA 02375

**Tel 508.205.0545** Toll Free 877.722.AYRE Fax 508.205.0548

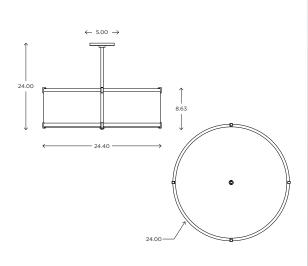
### Litebox 24" FLUSHMOUNT

**CUSTOM OPTIONS** 



### Litebox 24" PENDANT

CUSTOM OPTIONS



The Litebox combines subtle elements of classical style with a respect for contemporary simplicity. The result is a fixture that complements almost any architectural space. It is available in custom sizes, levels of trim (with or without crossbars), as a flush mount or pendant, and with custom finishes, diffusers, and lamping.

#### DIMENSIONS

24"H x 24.40"D

#### LAMPING / VOLTAGE

[3] 100w Max Incandescent Medium Base[3] 18/26/32w Fluorescent CFL GX24q-3 Base

#### FINISH

Polished Nickel, Brushed Nickel, Oil Rubbed Bronze

#### DIFFUSER

Shiny Opal Acrylic White Washable Linen Available (additional cost)

Customize this fixture to your specific needs



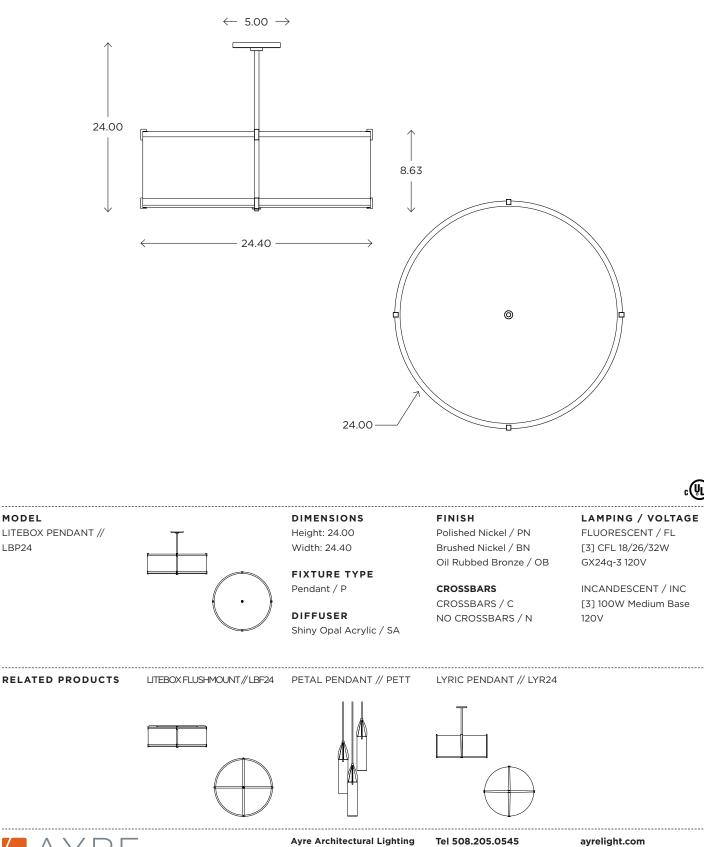


**Ayre Architectural Lighting** 14 Bristol Drive, Unit B South Easton, MA 02375

**Tel 508.205.0545** Toll Free 877.722.AYRE Fax 508.205.0548

### Litebox 24" PENDANT

**CUSTOM OPTIONS** 



14 Bristol Drive, Unit B

South Easton, MA 02375

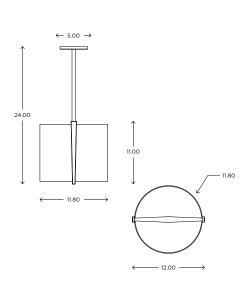
Toll Free 877.722.AYRE

Fax 508.205.0548

AYRE

## Lyric 12" PENDANT

CUSTOM OPTIONS



The Lyric Pendant's understated elegance is enhanced by gradually tapered and artfully chamfered metalwork. In its petite form it is quite charming. Lamping options include fluorescent and incandescent. It is part of the Lyric family and is also available as a matching ADA sconce.

#### DIMENSIONS

24.00"H x 12.00"D

#### LAMPING / VOLTAGE

[1] 100w Max Incandescent Medium Base[1] 18/26/32w Fluorescent CFL GX24q-3 Base

#### FINISH

Polished Nickel, Brushed Nickel, Oil Rubbed Bronze

#### DIFFUSER

Shiny Opal Acrylic

Customize this fixture to your specific needs

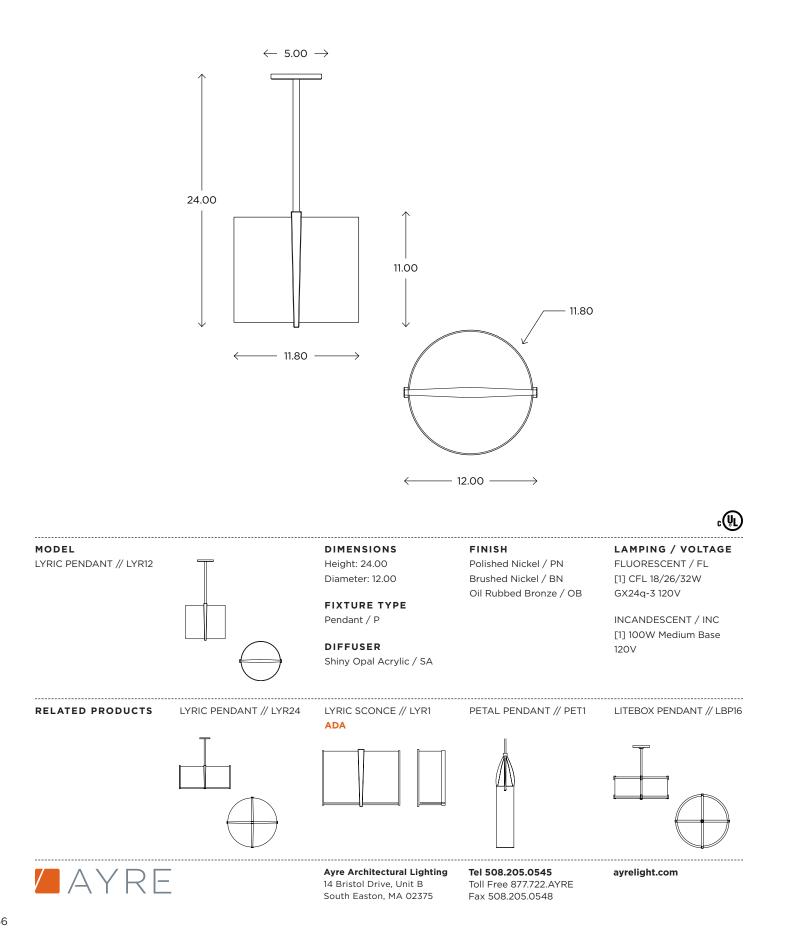




**Ayre Architectural Lighting** 14 Bristol Drive, Unit B South Easton, MA 02375 **Tel 508.205.0545** Toll Free 877.722.AYRE Fax 508.205.0548

# Lyric 12" PENDANT

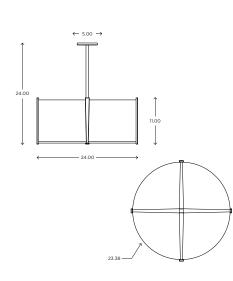
#### CUSTOM OPTIONS



\_\_\_\_\_

### Lyric 24" PENDANT

CUSTOM OPTIONS



The Lyric Pendant's understated elegance is enhanced by gradually tapered and artfully chamfered metalwork. Its light emanates from either a white opal acrylic or washable linen diffuser. Lamping options include fluorescent and incandescent. It is part of the Lyric family and is also available as a matching ADA sconce.

#### DIMENSIONS

24"H x 24.00"D

#### LAMPING / VOLTAGE

[2] 100w Max Incandescent Medium Base[2] 18/26/32w Fluorescent CFL GX24q-3 Base

#### FINISH

Polished Nickel, Brushed Nickel, Oil Rubbed Bronze

#### DIFFUSER

Shiny Opal Acrylic

Customize this fixture to your specific needs

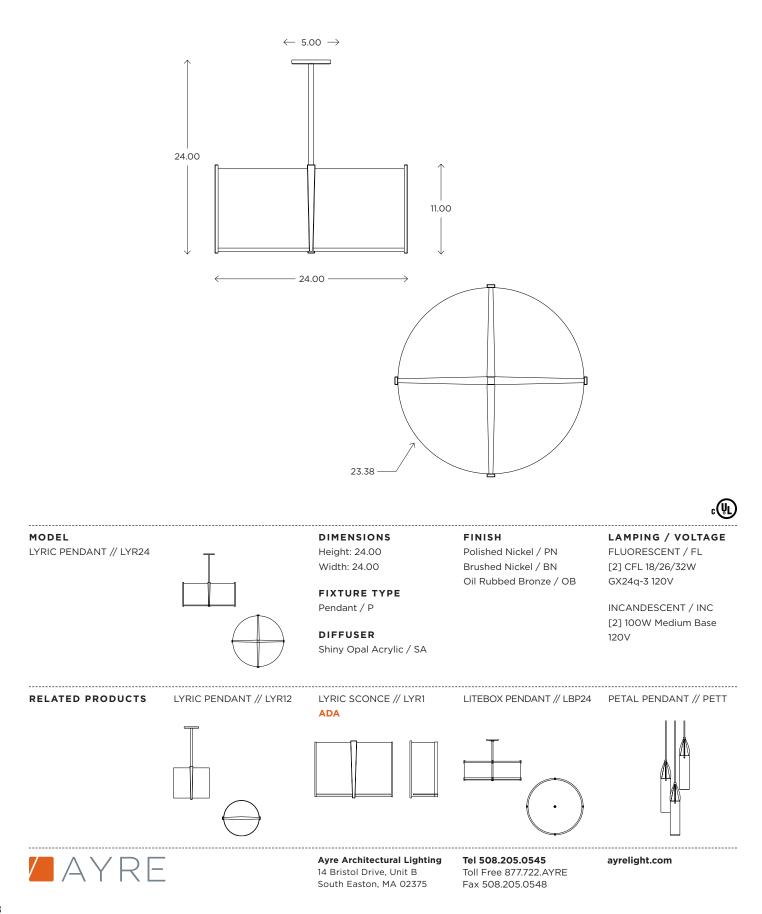




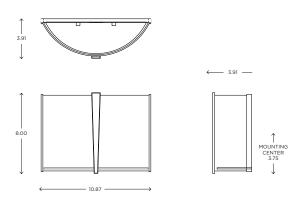
**Ayre Architectural Lighting** 14 Bristol Drive, Unit B South Easton, MA 02375 **Tel 508.205.0545** Toll Free 877.722.AYRE Fax 508.205.0548

# Lyric 24" PENDANT

### CUSTOM OPTIONS



### **Lyric** SCONCE ADA CUSTOM OPTIONS



The subjective poetic form aptly describes the Lyric sconce by AYRE. Fluid and elegant, its lines are bound by precision machined metalwork, carefully chamfered and gradually tapered in the front. Its light is softened by a white opal acrylic main diffuser and bottom diffuser. Lamping options include LED, fluorescent, and incandescent.

#### DIMENSIONS

8.00"H x 10.87"W x 3.91"P

#### LAMPING / VOLTAGE

[1] 60w Max Incandescent Candelabra Base[1] 18/26/32w Fluorescent CFL GX24q-3 Base[1] LED Unit 3000K

#### FINISH

Polished Nickel, Brushed Nickel, Oil Rubbed Bronze

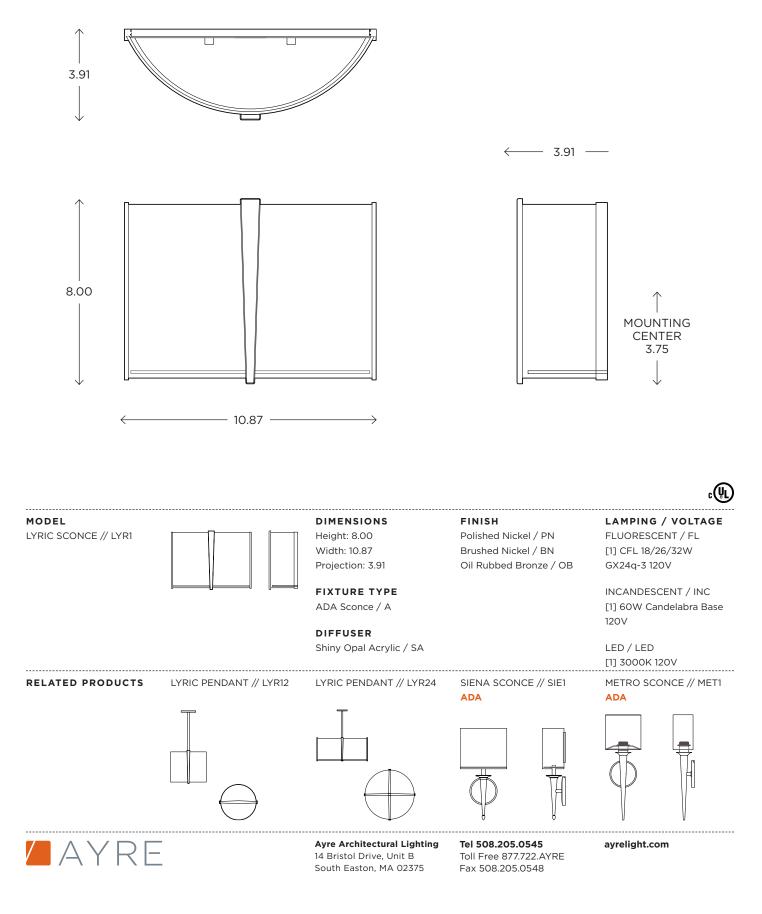
**DIFFUSER** Shiny Opal Acrylic

Customize this fixture to your specific needs





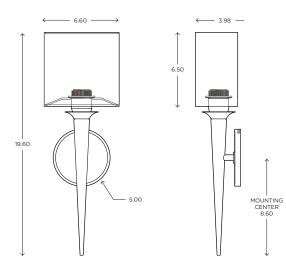
**Ayre Architectural Lighting** 14 Bristol Drive, Unit B South Easton, MA 02375 **Tel 508.205.0545** Toll Free 877.722.AYRE Fax 508.205.0548



\_\_\_\_\_

Metro 1

ADA CUSTOM OPTIONS



The Metro 1, like its sibling the Metro, is classical in essence and origin but highly refined in execution. It is crisp, clean and beautifully reinterpreted for today.

DIMENSIONS

19.60"H x 6.60"W x 3.98"P

#### LAMPING / VOLTAGE

[1] 60w Max Incandescent Candelabra Base
[1] 18w Fluorescent CFL GX24q-2 Base
[1] LED Unit 3000K

FINISH Polished Nickel, Brushed Nickel,

### Oil Rubbed Bronze

#### DIFFUSER

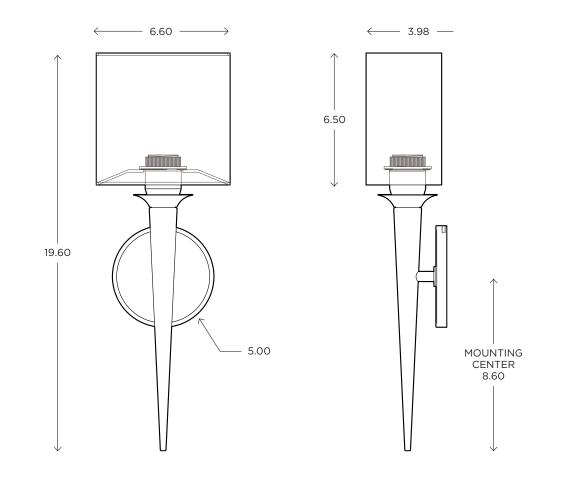
White Shantung Acrylic Available (additional cost)

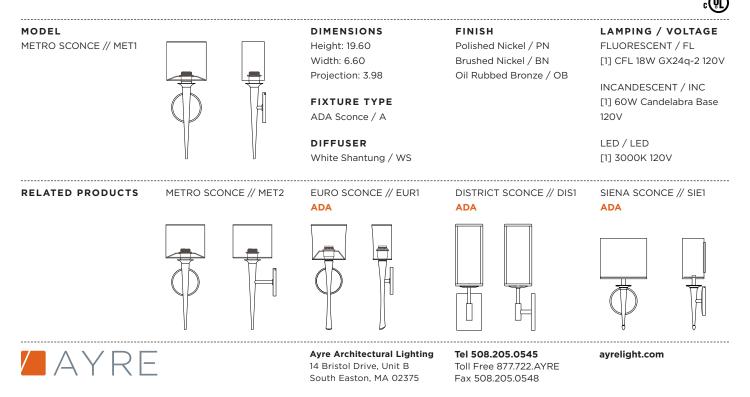
Customize this fixture to your specific needs

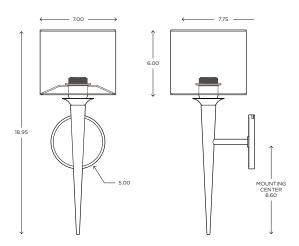




**Ayre Architectural Lighting** 14 Bristol Drive, Unit B South Easton, MA 02375 **Tel 508.205.0545** Toll Free 877.722.AYRE Fax 508.205.0548







The Metro is a wonderfully updated sconce. Its neoclassical origins being refined and cleanly reinterpreted.

#### DIMENSIONS

18.95"H x 7.00"W x 7.75"P

#### LAMPING / VOLTAGE

[1] 100w Max Incandescent Medium Base[1] 18w Fluorescent CFL GX24q-2 Base[1] LED Unit 3000K

FINISH Polished Nickel, Brushed Nickel,

Oil Rubbed Bronze

DIFFUSER

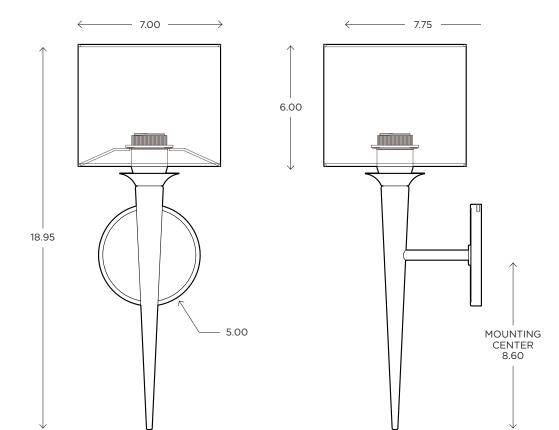
White Shantung

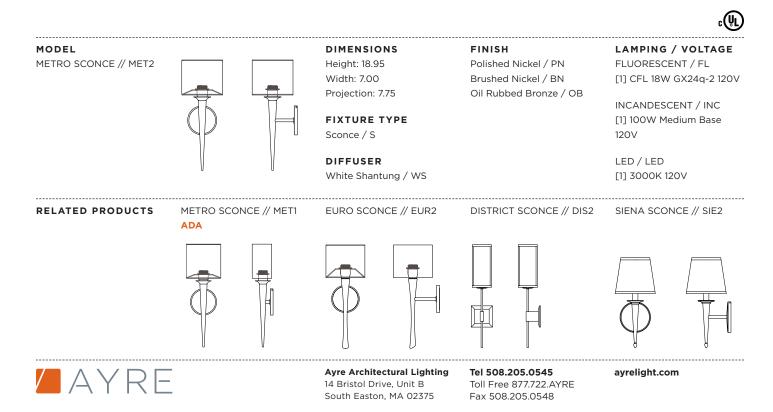
Customize this fixture to your specific needs





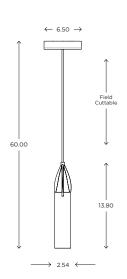
**Ayre Architectural Lighting** 14 Bristol Drive, Unit B South Easton, MA 02375 **Tel 508.205.0545** Toll Free 877.722.AYRE Fax 508.205.0548





### Petal SINGLE PENDANT

#### **CUSTOM OPTIONS**



The Petal is an organic interplay of wit and whimsy; a delicate exercise in solid brass and attention to detail. It is easily customized to hold the glass of your choice.

DIMENSIONS

60"H x 6.50"D

#### LAMPING / VOLTAGE

[1] 60w Max Incandescent T10 Medium Base
[1] 18w Fluorescent CFL 2G11 Base
[1] LED Unit 3000K

#### FINISH

Polished Nickel, Brushed Nickel, Oil Rubbed Bronze

#### DIFFUSER

Shiny Opal Glass

Customize this fixture to your specific needs

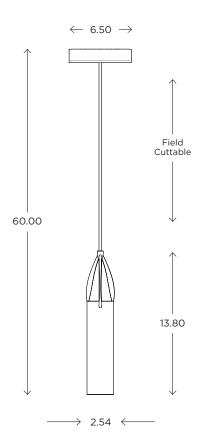


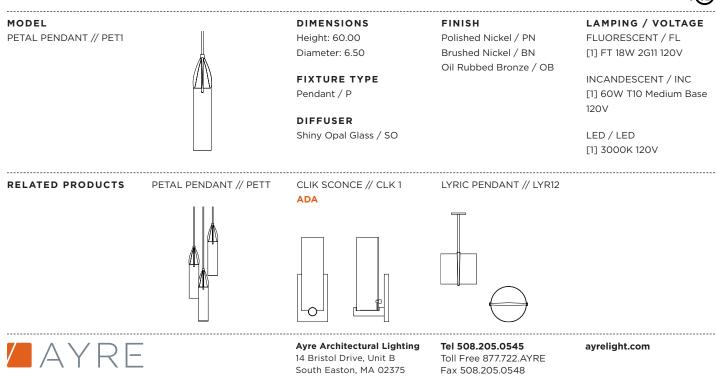


**Ayre Architectural Lighting** 14 Bristol Drive, Unit B South Easton, MA 02375 **Tel 508.205.0545** Toll Free 877.722.AYRE Fax 508.205.0548

### Petal SINGLE PENDANT

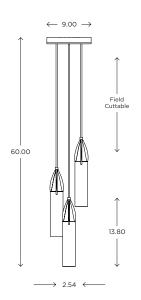
**CUSTOM OPTIONS** 





## Petal TRIPLE PENDANT

CUSTOM OPTIONS



The Petal triple pendant expands upon the playfulness of the Petal single. It can be customized in any number of iterations: a linear version is also available.

**DIMENSIONS** 60.00"H x 9.00"D

#### LAMPING / VOLTAGE

[3] 60w Max Incandescent T10 Medium Base[3] 18w Fluorescent CFL 2G11 Base[3] LED Unit 3000K

FINISH Polished Nickel, Brushed Nickel,

Oil Rubbed Bronze

DIFFUSER

Shiny Opal Glass

Customize this fixture to your specific needs

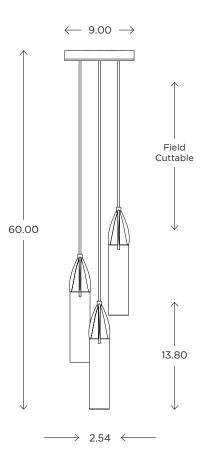


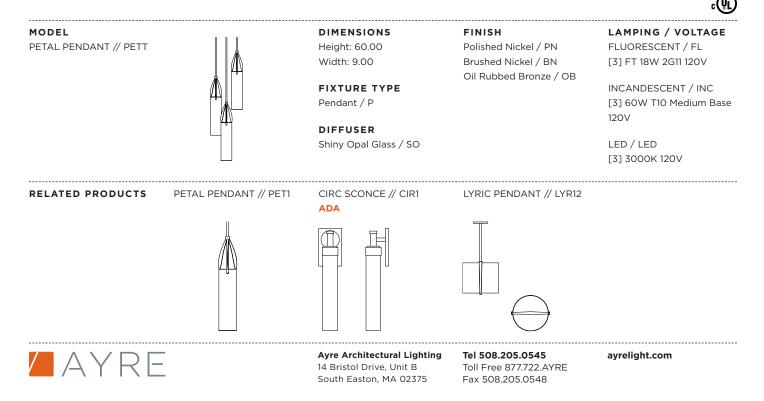


**Ayre Architectural Lighting** 14 Bristol Drive, Unit B South Easton, MA 02375 **Tel 508.205.0545** Toll Free 877.722.AYRE Fax 508.205.0548

### Petal TRIPLE PENDANT

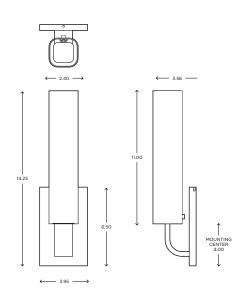
**CUSTOM OPTIONS** 





### Reflex

ADA CUSTOM OPTIONS



The Reflex is a stunning work of design made possible by the most up to date machining techniques. Its narrow bent arm flows with precision from wall plate. Its light is distinctively diffused with mouth blown cased square glass.

#### DIMENSIONS

14.25"H x 3.95"W x 3.56"P

#### LAMPING / VOLTAGE

[1] 60w Max Incandescent T10 Medium Base[1] 18w Fluorescent CFL 2G11 Base[1] LED Unit 3000K

FINISH Polished Nickel, Brushed Nickel, Chrome

#### DIFFUSER

Cased Shiny Opal Glass

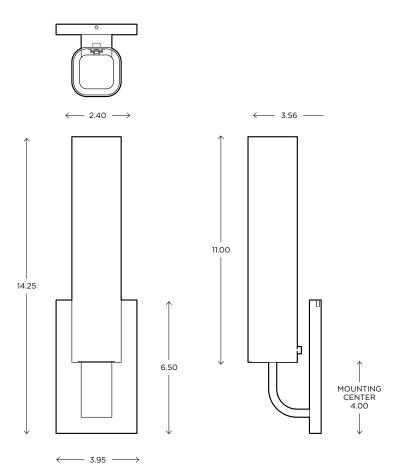
Customize this fixture to your specific needs





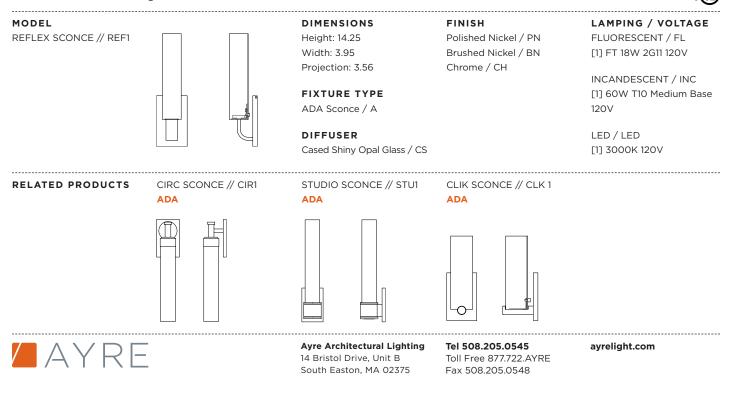
**Ayre Architectural Lighting** 14 Bristol Drive, Unit B South Easton, MA 02375

**Tel 508.205.0545** Toll Free 877.722.AYRE Fax 508.205.0548



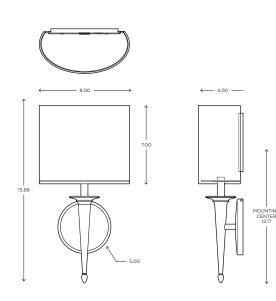
\_\_\_\_\_

Fixture can be mounted facing UP or DOWN



### Siena 1

ADA CUSTOM OPTIONS



The Siena features a half round rolled shade that tucks tightly to the wall. It exhibits a traditionaltransitional design capable of being illuminated with energy saving LEDs.

#### DIMENSIONS

15.88"H x 8.00"W x 4.00"P

#### LAMPING / VOLTAGE

[1] 60w Max Incandescent Candelabra Base[1] 18w Fluorescent CFL GX24q-2 Base[1] LED Unit 3000K

#### FINISH

Polished Nickel, Brushed Nickel, Oil Rubbed Bronze

#### DIFFUSER

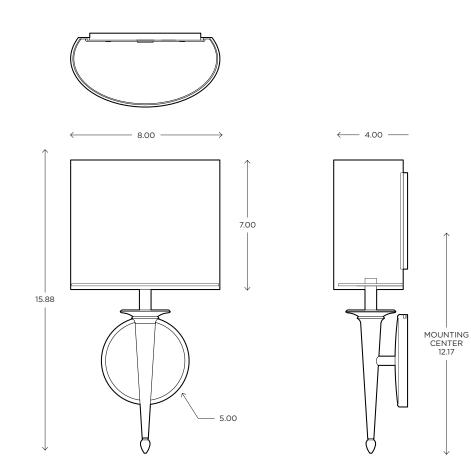
White Shantung Acrylic Available (additional cost)

Customize this fixture to your specific needs

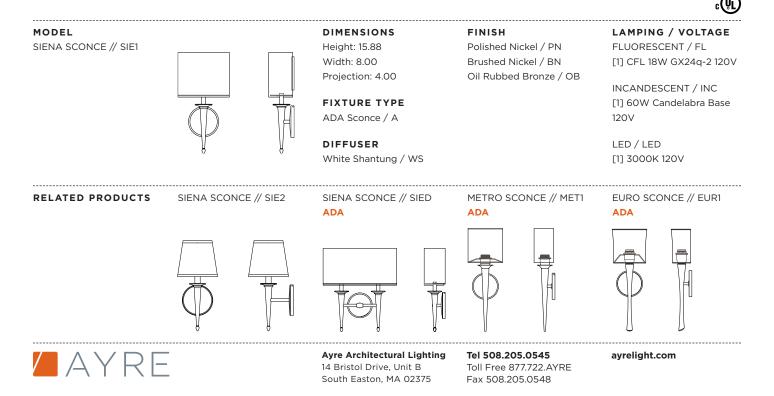


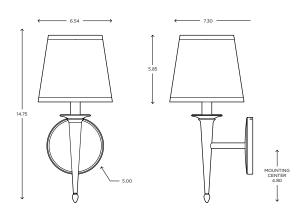


**Ayre Architectural Lighting** 14 Bristol Drive, Unit B South Easton, MA 02375 **Tel 508.205.0545** Toll Free 877.722.AYRE Fax 508.205.0548



\_\_\_\_\_





The Siena holds true to its classical form while incorporating clean bold lines. Its presence will add a touch of elegance and sophistication to any decor.

#### DIMENSIONS

14.75"H x 6.54"W x 7.30"P

#### LAMPING / VOLTAGE

[1] 100w Max Incandescent Medium Base[1] 18w Fluorescent CFL GX24q-2 Base[1] LED Unit 3000K

FINISH Polished Nickel, Brushed Nickel, Oil Rubbed Bronze

DIFFUSER

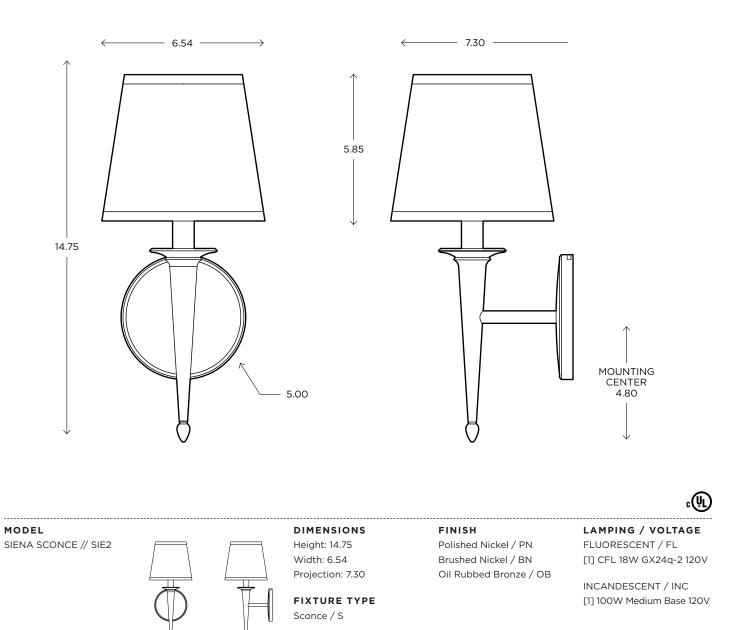
White Shantung

Customize this fixture to your specific needs





**Ayre Architectural Lighting** 14 Bristol Drive, Unit B South Easton, MA 02375 **Tel 508.205.0545** Toll Free 877.722.AYRE Fax 508.205.0548



DIFFUSER White Shantung / WS

ADA

SIENA SCONCE // SIED

SIENA SCONCE // SIE1

ADA

METRO SCONCE // MET2

CYGNUS SCONCE // CYG1



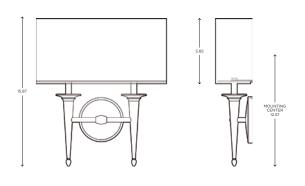
-----RELATED PRODUCTS

Ayre Architectural Lighting 14 Bristol Drive, Unit B South Easton, MA 02375

Tel 508.205.0545 Toll Free 877.722.AYRE Fax 508.205.0548

## Siena Duo

ADA CUSTOM OPTIONS



The Siena Duo features a half round rolled shade that tucks tightly to the wall. It exhibits a traditional-transitional design capable of being illuminated with energy saving LEDs.

### DIMENSIONS

15.87"H x 14.00"W x 4.00"P

#### LAMPING / VOLTAGE

[2] 60w Max Incandescent Candelabra Base[2] 18w Fluorescent CFL GX24q-2 Base[2] LED Unit 3000K

#### FINISH

Polished Nickel, Brushed Nickel, Oil Rubbed Bronze

#### DIFFUSER

White Shantung Acrylic Available (additional cost)

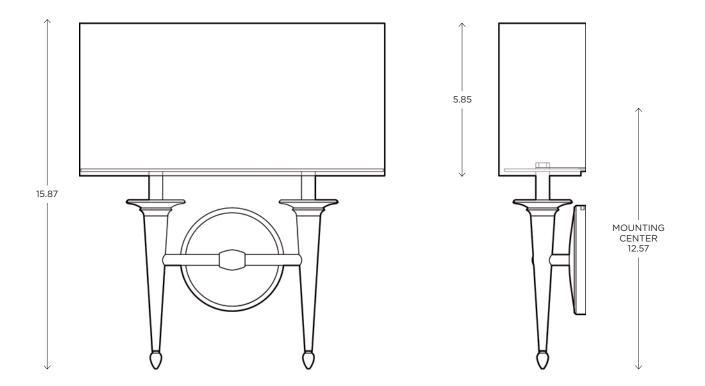
Customize this fixture to your specific needs



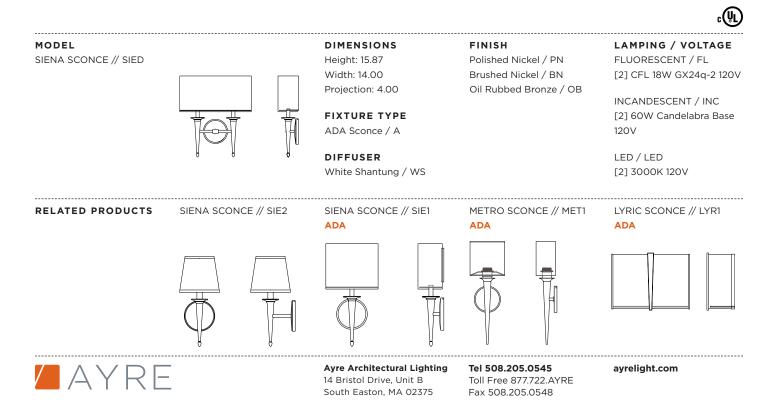


**Ayre Architectural Lighting** 14 Bristol Drive, Unit B South Easton, MA 02375 **Tel 508.205.0545** Toll Free 877.722.AYRE Fax 508.205.0548

Siena Duo

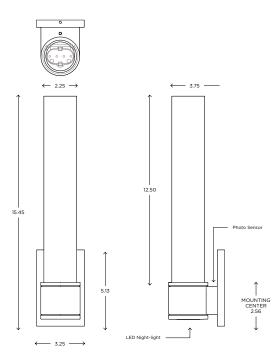


\_\_\_\_\_



### Studio

ADA CUSTOM OPTIONS





The Studio's clarity of design is evident from every perspective. Precision machined of solid brass, Studio features a photo-sensitive LED nightlight that gently guides one's way. The glass is mouth-blown cased opal perfectly illuminated for grooming requirements.

#### DIMENSIONS

15.45"H x 3.25"W x 3.75"P

#### LAMPING / VOLTAGE

[1] 60w Max Incandescent Medium Base[1] 24w Fluorescent CFL 2G11 Base[1] LED Unit 3000K

\_\_\_\_\_

FINISH Polished Nickel, Brushed Nickel, Chrome

**DIFFUSER** Cased Shiny Opal Glass

Customize this fixture to your specific needs



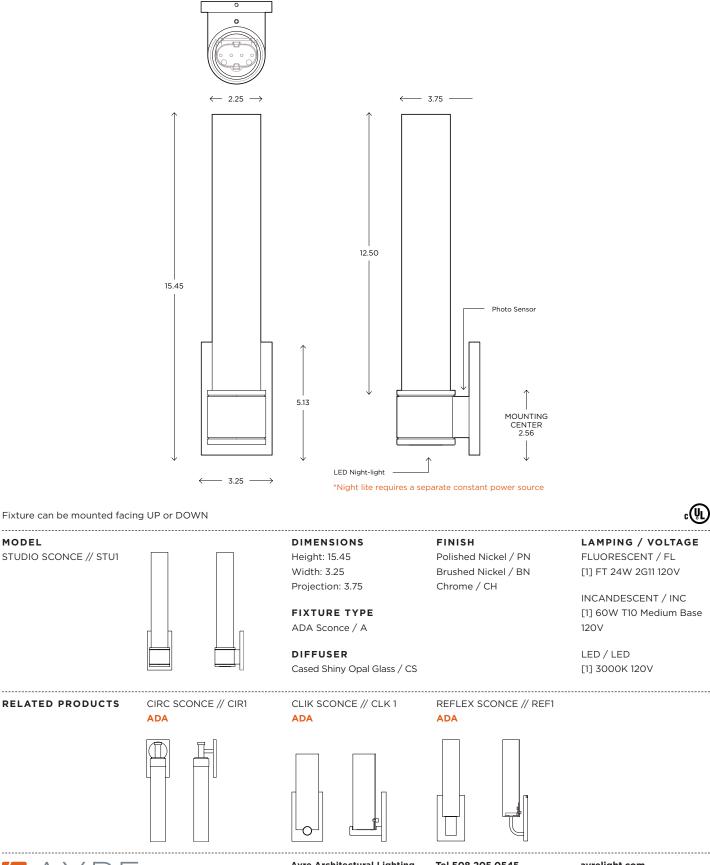


**Ayre Architectural Lighting** 14 Bristol Drive, Unit B South Easton, MA 02375

**Tel 508.205.0545** Toll Free 877.722.AYRE Fax 508.205.0548

## **Studio**

ADA CUSTOM OPTIONS

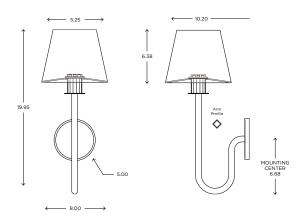


Ayre Architectural Lighting 14 Bristol Drive, Unit B South Easton, MA 02375

Tel 508.205.0545 Toll Free 877.722.AYRE Fax 508.205.0548

Vertex

CUSTOM OPTIONS



The Sweeping lines of Vertex are formed of a uniquely extruded diamond tube joined to a jewel like faceted cup. It is available in a variety of finishes and can be specified in fluorescent, incandescent, or LED.

**DIMENSIONS** 19.95"H x 8.00"W x 10.20"P

#### LAMPING / VOLTAGE

[1] 100w Max Incandescent Medium Base[1] 18w Fluorescent CFL GX24q-2 Base[1] LED Unit 3000K

FINISH Polished Nickel, Brushed Nickel, Oil Rubbed Bronze

DIFFUSER

White Shantung

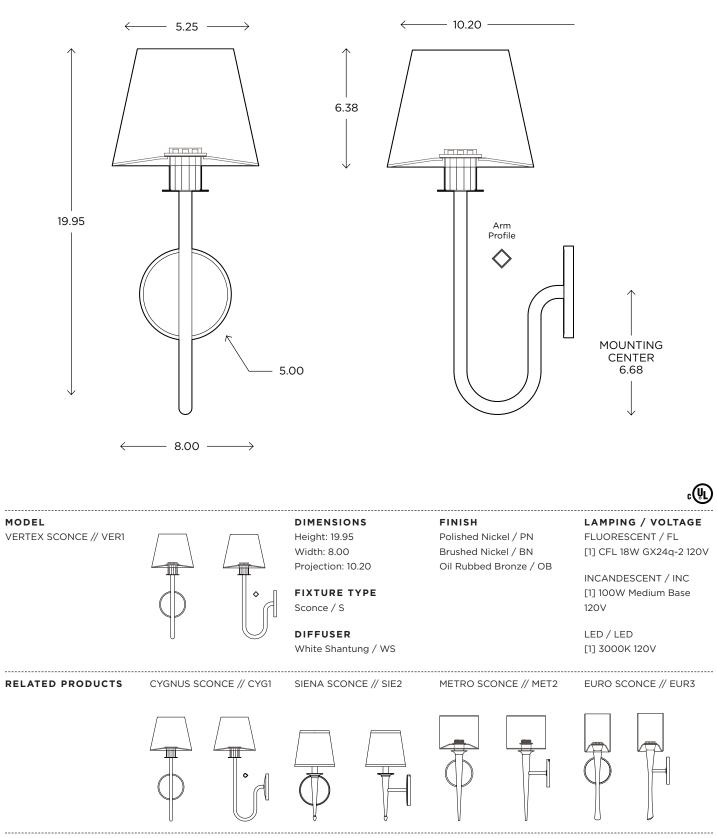
Customize this fixture to your specific needs





**Ayre Architectural Lighting** 14 Bristol Drive, Unit B South Easton, MA 02375 **Tel 508.205.0545** Toll Free 877.722.AYRE Fax 508.205.0548

# Vertex





**Ayre Architectural Lighting** 14 Bristol Drive, Unit B South Easton, MA 02375 **Tel 508.205.0545** Toll Free 877.722.AYRE Fax 508.205.0548

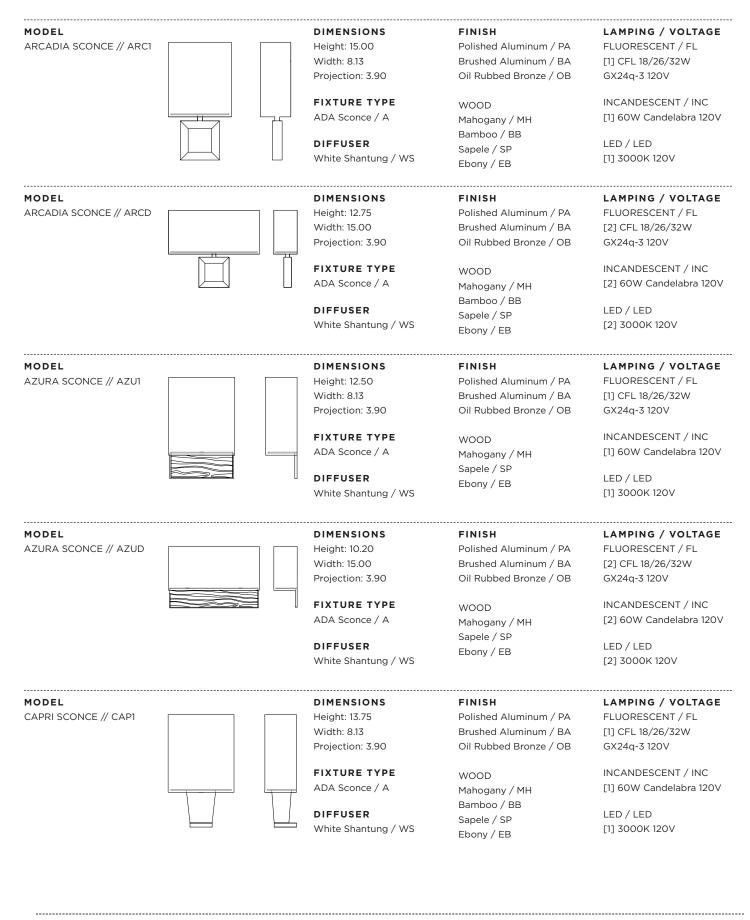
## **Technical Specifications**

#### EXAMPLE ORDER CODE BUILD

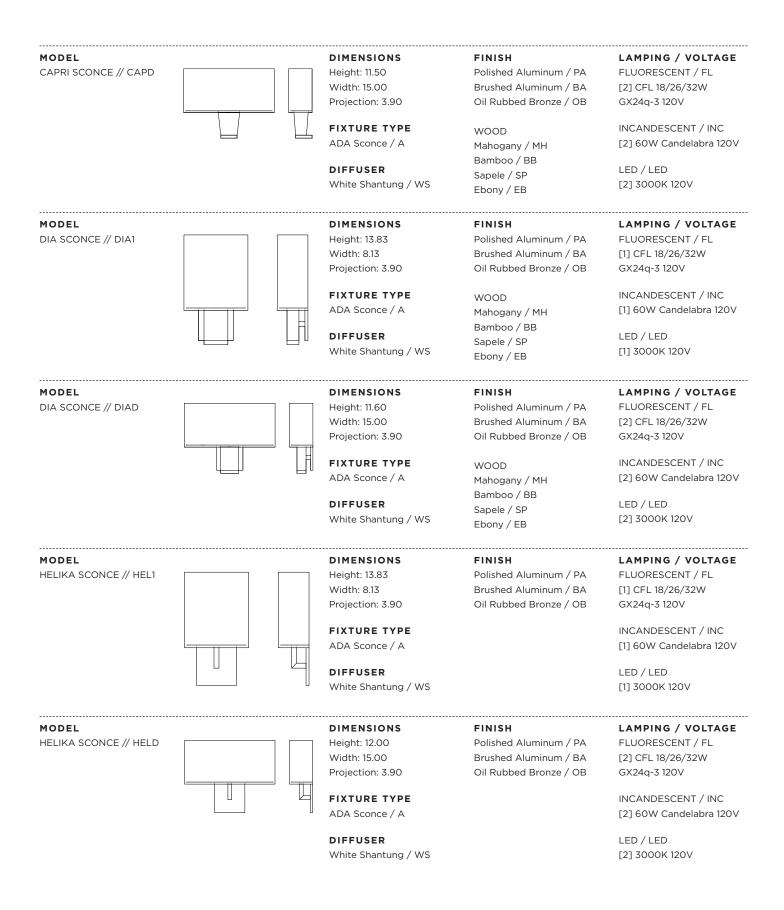
Product codes are broken down into readable SKU's that describe the details of the fixture.





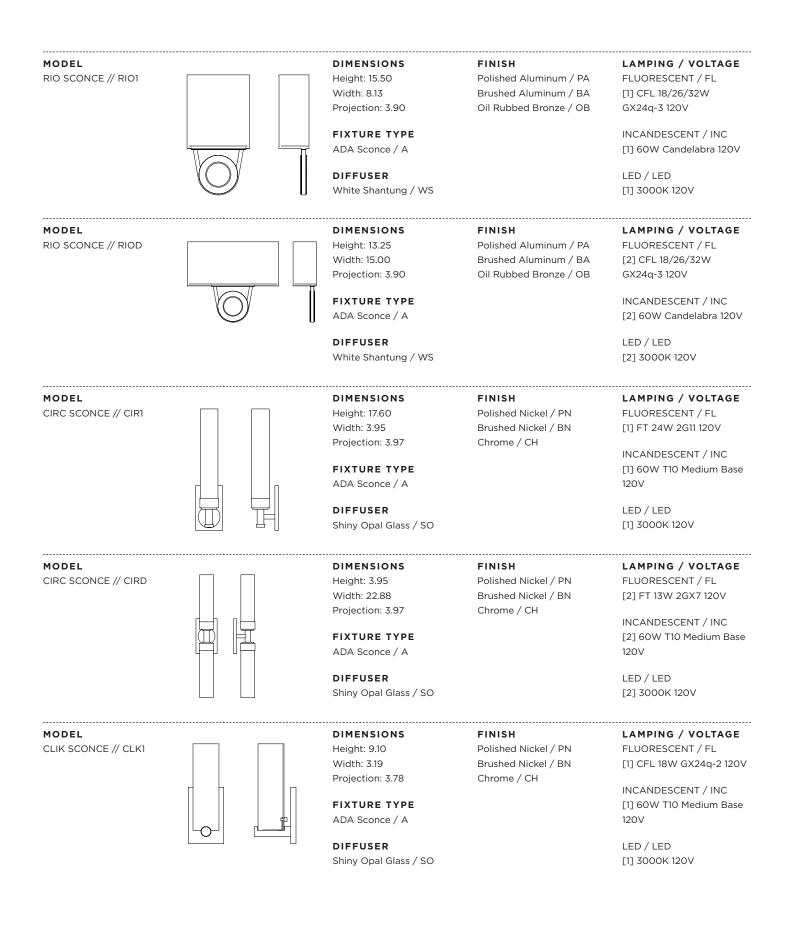


**Tel 508.205.0545** Toll Free 877.722.AYRE Fax 508.205.0548



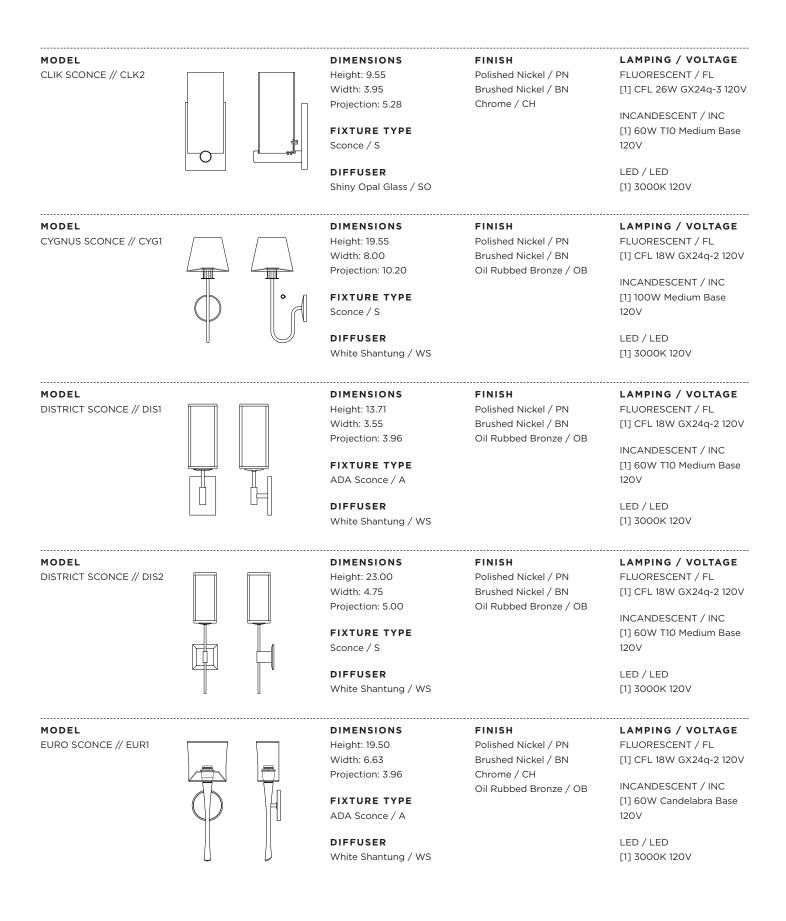


**Tel 508.205.0545** Toll Free 877.722.AYRE Fax 508.205.0548



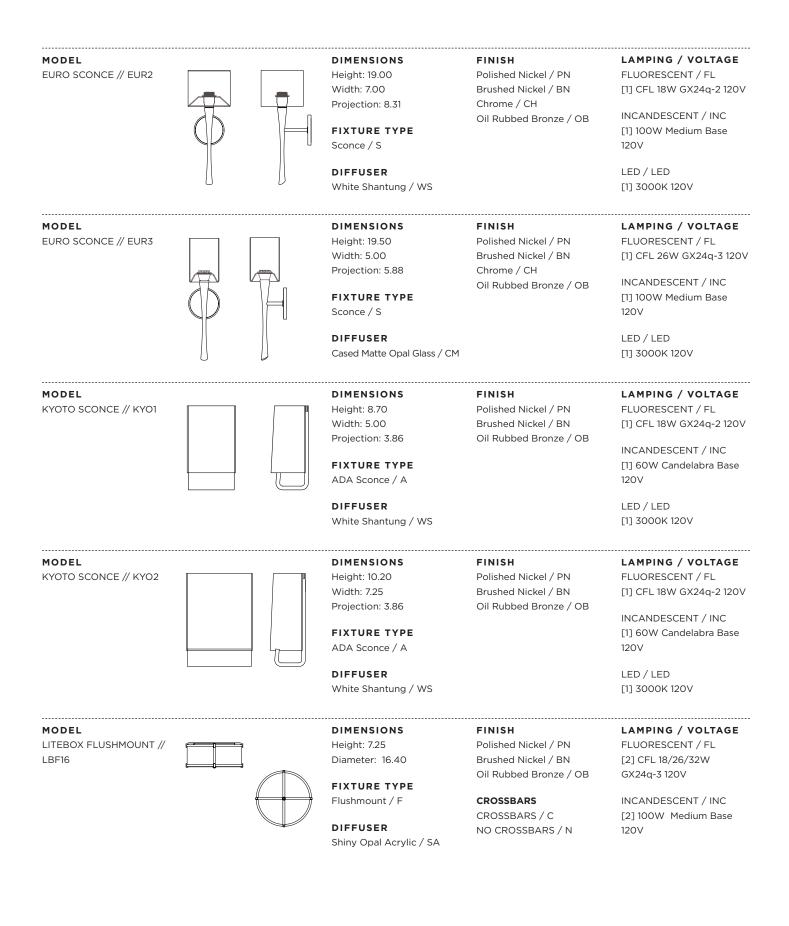


**Tel 508.205.0545** Toll Free 877.722.AYRE Fax 508.205.0548





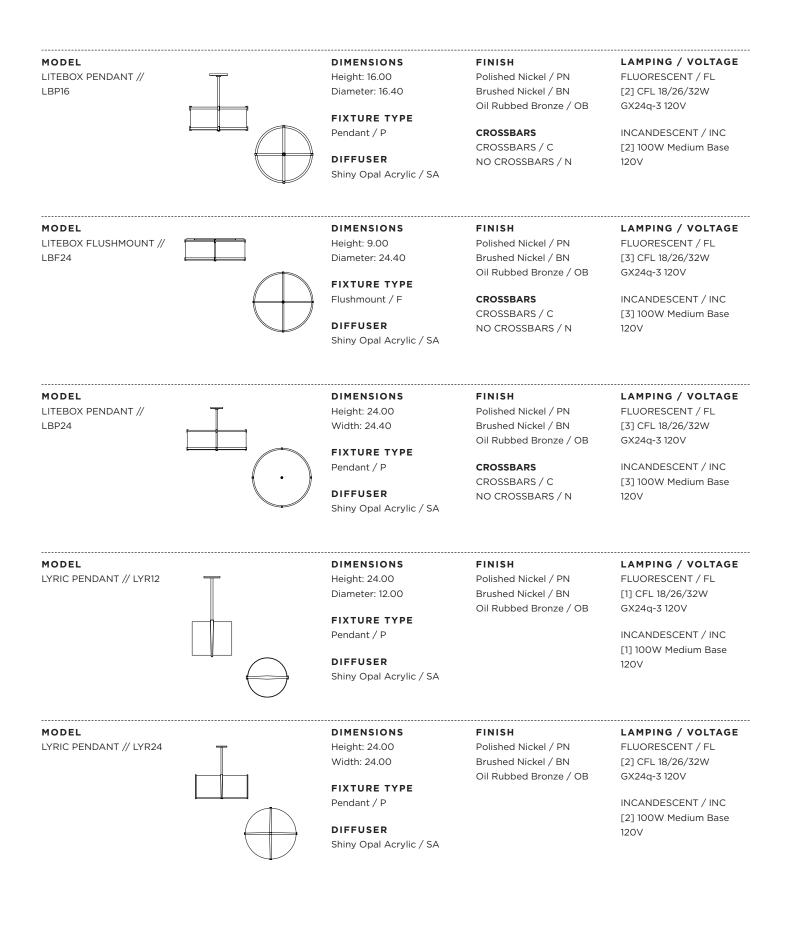
**Tel 508.205.0545** Toll Free 877.722.AYRE Fax 508.205.0548



AYRE

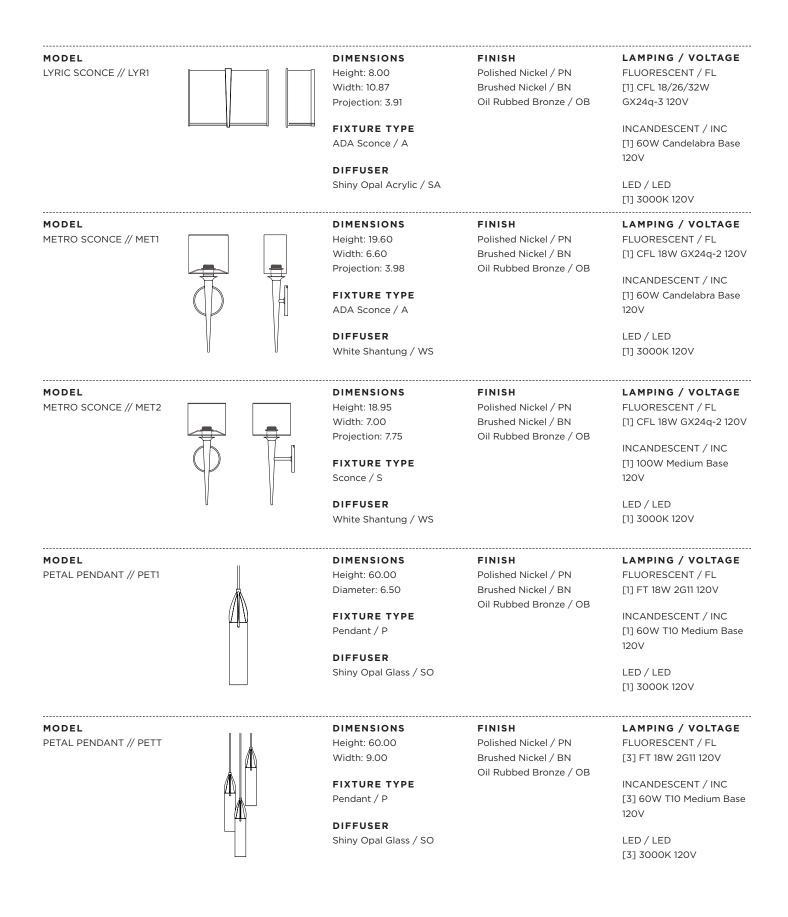
**Ayre Architectural Lighting** 14 Bristol Drive, Unit B South Easton, MA 02375 Tel 508.205.0545 Toll Free 877.722.AYRE Fax 508.205.0548 ayrelight.com

-----



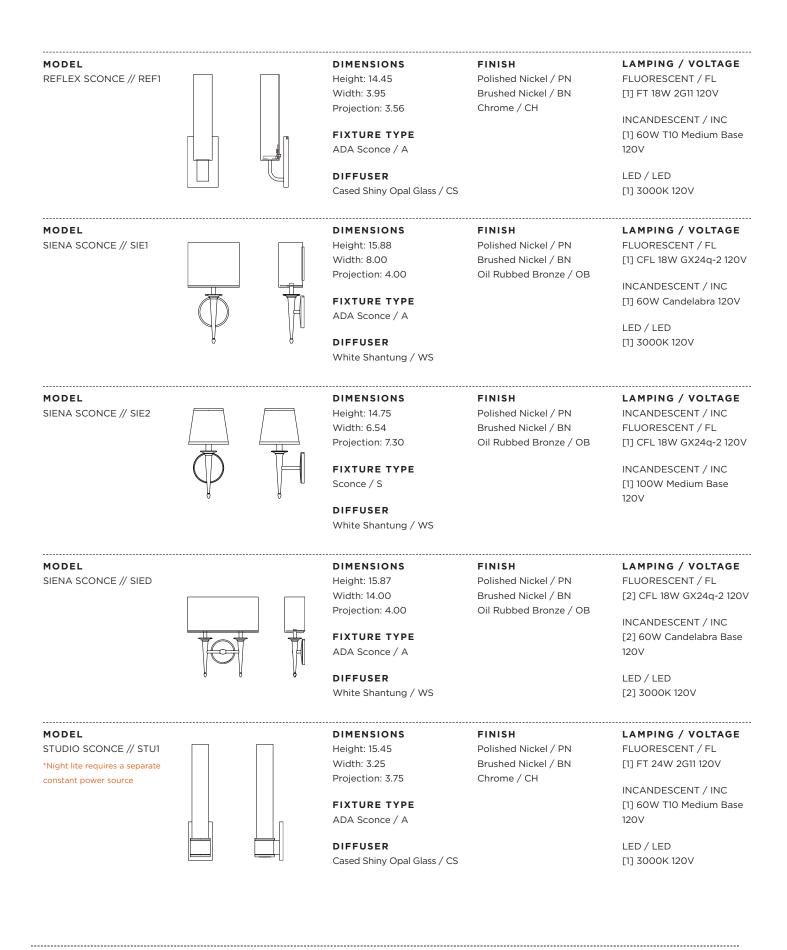


**Tel 508.205.0545** Toll Free 877.722.AYRE Fax 508.205.0548





**Tel 508.205.0545** Toll Free 877.722.AYRE Fax 508.205.0548





**Tel 508.205.0545** Toll Free 877.722.AYRE Fax 508.205.0548





**Tel 508.205.0545** Toll Free 877.722.AYRE Fax 508.205.0548

### Index

FIXTURE NAME	MODEL	PAGE	TECH PAGE
Boutique Arcadia Single	ARC1	11-12	82
Boutique Arcadia Double	ARCD		82
Boutique Azura Single	AZU1	13-14	82
Boutique Azura Double	AZUD		82
Boutique Capri Single	CAP1	15-16	82
Boutique Capri Double	CAPD		83
Boutique Dia Single	DIA1	17-18	83
Boutique Dia Double	DIAD		83
Boutique Helika Single	HEL1	19-20	83
Boutique Helika Double	HELD		83
Boutique Rio Single	RIO1	21-22	84
Boutique Rio Double	RIOD		84
Circ	CIR1	23-24	84
Circ Duo	CIRD	25-26	84
Clik 1	CLK1	27-28	84
Clik 2	CLK2	29-30	85
Cygnus	CYG1	31-32	85
District 1	DIS1	33-34	85
District 2	DIS2	35-36	85
Euro 1	EUR1	37-38	85
Euro 2	EUR2	39-40	86
Euro 3	EUR3	41-42	86
Kyoto 1	KYO1	43-44	86
Kyoto 2	KYO2	45-46	86
Litebox 16" Flushmount	LBF16	47-48	86
Litebox 16" Pendant	LBP16	49-50	87
Litebox 24" Flushmount	LBF24	51-52	87
Litebox 24" Pendant	LBP24	53-54	87
Lyric 12" Pendant	LYR12	55-56	87
Lyric 24" Pendant	LYR24	57-58	87
Lyric Sconce	LYR1	59-60	88
Metro 1	MET1	61-62	88
Metro 2	MET2	63-64	88
Petal Single Pendant	PET1	65-66	88
Petal Triple Pendant	PETT	67-68	88
Reflex	REF1	69-70	89
Siena 1	SIE1	71-72	89
Siena 2	SIE2	73-74	89
Siena Duo	SIED	75-76	89
Studio	STU1	77-78	89
Vertex	VER1	79-80	90



Ayre Architectural LightingTel 508.205.054514 Bristol Drive, Unit BToll Free 877.722.AYRESouth Easton, MA 02375Fax 508.205.0548

-----

\_\_\_\_\_

### **Terms and Conditions**

**TERMS OF SALE:** All orders require a 50% deposit. All custom orders require a signed purchase order, a 50% non-refundable deposit, and signed drawings in order to begin production. The balance is due prior to shipping. Custom orders are not subject to cancellation and are non-returnable.

**FREIGHT:** Freight charges are F.O.B. factory (Easton, MA). No freight allowance. On Freight collect orders; the option of carrier is at the discretion of AYRE Architectural Lighting unless specified.

**MERCHANDISE RETURNS:** Custom product is non-returnable. No standard merchandise may be returned without prior authorization. Merchandise must be packed properly and shipped prepaid and insured via UPS or by another authorized AYRE Architectural Lighting shipping agent at the customer's expense. Returns for credit must be returned within 30 days of receipt in their original factory packaging and in re-sellable condition. All merchandise to be returned must be properly identified to prevent loss in shipment. A restocking charge of 25% will be made on all authorized returns for credit.

**WARRANTY:** AYRE Architectural Lighting warrants that its products are free from imperfections in materials and workmanship for a period of one year, from the date of purchase. AYRE Architectural Lighting's obligation is limited to repair or replacement only after written approval has been granted. This warranty shall not apply to products that have been changed or repaired without AYRE Architectural Lighting's knowledge or approval. AYRE Architectural Lighting is not liable for costs incurred in the installation of warranted products. This warranty is in lieu of all other express or implied warranties, including but not limited to any implied warranty of product merchantability. AYRE Architectural Lighting is not responsible for costs associated with removal or reinstallation of the product

LAMPING: Not included unless specified.

**CLAIMS:** All fixtures are shipped free of defects. If there are any claims of loss or damage associated with your shipment, please notify AYRE Architectural Lighting immediately. Please retain all packaging materials and damaged merchandise for inspection by the freight company.

**DISCONTINUED PRODUCT:** AYRE Architectural Lighting, reserves the right to discontinue product. AYRE will attempt to give adequate notice. At its discretion, AYRE Architectural Lighting may be able to produce discontinued product upon written request. Please consult the customer service department for product availability, pricing and delivery information.

**ADA:** All fixtures that are designated as ADA in specification pages meet the requirements of the American Disabilities Act section 4.4.1. The American with Disabilities Act states that objects projecting from the wall between 27" and 80" above the floor shall protrude a maximum of 4" into corridors, halls and passageways.

U.L.: All fixtures are U.L. listed unless otherwise specified.



Design specifications on standard catalog items are subject to change without notice.

AYRE

Ayre Architectural Lighting 14 Bristol Drive, Unit B South Easton, MA 02375 **Tel 508.205.0545** Toll Free 877.722.AYRE Fax 508.205.0548





**Tel 508.205.0545** Toll Free 877.722.AYRE Fax 508.205.0548

